



Ecological, phytosanitary, and agronomic aspects of target weeds for biological control studies in Antioquia, Colombia

Aspectos ecológicos, fitosanitarios y agronómicos de arvenses objetivo para estudios de control biológico en Antioquia, Colombia

Yerly Dayana Mira Taborda (101.3), Darío Antonio Castañeda Sánchez (101.4), Juan Gonzalo Morales Osorio (101.5), Luis Fernando Patiño Hoyos (2.6).

¹Universidad Nacional de Colombia sede Medellín. Facultad de Ciencias Agrarias, Departamento de Ciencias Agronómicas. Medellín, Colombia. ²Politécnico Colombiano Jaime Isaza Cadavid. Medellín, Colombia. ³ ☑ ydmirat@unal.edu.co, ⁴ ☑ dacasta4@unal.edu.co, ⁵ ☑ dacasta4@unal.edu.co,

⁵ ☑ jgmoraleso@unal.edu.co, ⁶ ☑ lfpatino@elpoli.edu.co

https://doi.org/10.15446/acag.v71n2.99275

2022 | 71-2 p 195-206 | ISSN 0120-2812 | e-ISSN 2323-0118 | Rec.: 2021-10-30 Acep.: 2023-02-16

ABSTRACT

Biological control as part of integrated weed management represents an emerging and promising method to minimize the use and impact of herbicides on the environment. The objective of this research was to determine the ecological, phytosanitary, and agronomic status of weeds associated with crops in Antioquia, Colombia, and their potential to be chosen as candidates for biological control studies using pathogenic fungi. The research was carried out through a sampling of weeds in 35 agricultural farms, distributed in 11 municipalities and 10 different crops, on which population ecological variables such as frequency and dominance were evaluated; phytosanitary variables such as incidence and severity of foliar fungal symptoms; as well as some biological and anthropogenic aspects of these, through interviews with the farmers of each farm. The integration of these variables was proposed as an indicator to order and classify the plants according to their greater suitability to be subjected to biocontrol studies. A diversity of 75 weed species was found, with the Poaceae and Asteraceae families standing out, which together represented 43% of the population. 76% of this population presented disease symptoms, presumably of fungal origin, with the severity of up to 10% of the affected leaf area. In 22% of the species agronomic management difficulties greater than 50% were detected on a scale of 1 to 10. We indicate the following twelve weed species as candidates for future biological control studies through phytopathogenic fungi: Rumex crispus L., Digitaria horizontalis (Willd), Persicaria nepalensis (Meisn.) Miyabe, Thunbergia alata Bojer ex Sims, Melinis minutiflora Beauv., Paspalum paniculatum L., Pennisetum clandestinum Hochst. ex Chiov., Pteridium aquilinum (L.) Kunth, Sonchus oleraceus L., Erigeron bonariensis L., Bidens pilosa L., and Artemisia absinthium L. This is the first report of its kind in Colombia.

Keywords: Biocontrol; Phytosociology; Weed ecology; Weed biology; Weed management.

RESUMEN

El control biológico, como parte del manejo integrado de arvenses, representa un método emergente y prometedor para minimizar el uso y el impacto de los herbicidas en el ambiente. El objetivo de esta investigación fue determinar el estado ecológico, fitosanitario y agronómico de las arvenses asociadas a cultivos en Antioquia, Colombia, y su potencial para ser elegidas candidatas para estudios de control biológico, utilizando hongos fitopatógenos. La investigación se realizó mediante un muestreo de arvenses en 35 fincas agrícolas, distribuidas en 11 municipios y 10 cultivos diferentes, sobre las cuales se evaluaron variables ecológicas poblacionales como frecuencia y dominancia; variables fitosanitarias tales como incidencia y severidad de síntomas fúngicos foliares; así como algunos aspectos biológicos y antrópicos, a través de entrevistas con los agricultores de cada predio agrícola. Se propuso la integración de estas variables como indicador para ordenar y clasificar las plantas según su mayor idoneidad para ser sometidas a estudios de biocontrol. Se encontró una diversidad de 75 especies arvenses, destacándose las familias Poaceae y Asteraceae, quienes representaron en conjunto el 43% de la población. El 76% de esta población presentó síntomas de enfermedad, presuntamente de origen fúngico, con una severidad de hasta el 10% del área foliar afectada. En el 22% de las especies se detectaron dificultades de manejo agronómico superiores al 50% en una escala del 1 al 10. Señalamos las siguientes doce especies arvenses como candidatas para futuros estudios de control biológico a través de hongos fitopatógenos: Rumex crispus L., Digitaria horizontalis (Willd), Persicaria nepalensis (Meisn.) Miyabe, Thunbergia alata Bojer ex Sims, Melinis minutiflora Beauv., Paspalum paniculatum L., Pennisetum clandestinum Hochst. ex Chiov., Pteridium aquilinum (L.) Kunth, Sonchus oleraceus L., Erigeron bonariensis L., Bidens pilosa L. y Artemisia absinthium L. Este es el primer informe de este tipo en Colombia.

Palabras clave: Biocontrol; Biología de arvenses; Ecología de arvenses; Fitosociología; Manejo de arvenses.

INTRODUCTION

Weeds are considered undesirable in agricultural production, mainly due to the interference they generate with cultivated plants, either by direct competition for resources or by other aspects such as hosting pests and diseases, hindering harvesting work, increasing production costs, among others (Rao et al., 2018). Worldwide, it is estimated that approximately 30% of the losses of the main crops are caused by weeds (Jabran et al., 2015). The intensity of and dependence on chemically synthesized herbicides for their control have generated serious ecological alterations, effects on human health, and an increase in cases of weed biotypes with resistance to herbicides (Abbas et al., 2018). Currently, there are about 496 cases of herbicide-resistant weeds, affecting 92 crops in 70 countries; Furthermore, resistance is recorded for 23 of the 26 biochemical sites of herbicide target action (Heap, 2021). This situation represents a challenge for crop protection, the development of sustainable agriculture, and food security and safety.

In recent years, biological control of weeds has gained special interest considering the use of phytopathogenic fungi as potential and useful biological agents for weed control (Schwarzländer et al., 2018). The implementation of a weed biological control program requires in the first place, choosing an appropriate weed candidate using basic selection criteria such as the difficulty of its control through conventional methods, development of resistance to herbicides, and enforcing the prohibition of their use and/or prohibitive costs (Peschken & McClay, 1995). Other important factors to consider include the type of plant reproduction, growth habits, genetic heterogeneity, and even political and economic aspects.

Selected fungal strains are widely used for the biological control of insect pests, diseases, and weeds. Approximately 63% of investigations of biological control of weeds employing fungi or their natural molecules, were carried out on species of the Asteraceae, Poaceae, and Fabaceae families; highlighting the genera Amaranthus, Echinochloa, Aeschynomene, Cyperus, Eichhornia, and Malva (Triolet et al., 2019). The most studied plant genera in this area of research correspond to the most problematic weeds mainly for crops. Therefore, it is essential to know the composition of weed species present in crops in the local environment, the problems associated with each of these, and the biological, ecological, and anthropic characteristics that allow them to play a certain role in the agroecosystem (Scavo & Mauromicale, 2020). Depending on these aspects and the particular spatial and temporal environmental conditions, it is possible to find species classified as with low or high interference to crops, invasive, green cover, among others. On the other hand, 10 or more than 150 fungal isolates can be found in a single target weed; therefore, it is important to know and promptly detect those causing symptoms in the field, which could provide candidate pathogens for obtaining possible bioherbicides (Castro et al., 2017)

There is little knowledge about various aspects of associated weed plants in crops grown in the east of Antioquia, Colombia, which has made their correct management difficult. The integration of biological, ecological, technical, phytosanitary, and other knowledge can contribute to optimizing and directing the design of integrated management strategies of weeds. The objective of this research was to determine the ecological, phytosanitary, and agronomic status of the weed flora associated with crops cultivated in the east of Antioquia, Colombia, and their potential to be chosen as candidates for biological control studies using pathogenic fungi.

MATERIALS AND METHODS

Study area

The study was carried out in different crops distributed in 11 municipalities in the east of Antioquia, Colombia, which are located in the central mountain range of the Andes, with altitudes between 1.900 to 2.600 m.a.s.l., with temperatures between 12 and 20°C and an average annual rainfall of 2.490 mm. According to the Holdridge (1982) classification, the region has four life zones: premontane humid forest, premontane very humid forest, lower montane humid forest, and lower montane very humid forest. The local soils are classified in the order of Andisols with the presence of volcanic ashes, high acidity, and aluminum saturation, high organic matter, and phosphorus retention; as well as reliefs made up of high and low hills, terraces, and plains (IGAC, 2007) (Figure 1). Thirty-five farms were selected, which were georeferenced with a Garmin map 62 cs GPS. Crops established on these farms and their proportion of participation in the survey corresponded to avocado 37%, vegetables 20%, tree tomato 8%, blackberry 8%, beans 6%, flowers 6% and corn, strawberry, aromatic plants, potato, and passion fruit with 3% each.

Floristic composition of weeds

Twenty sampling points were randomly distributed in each selected farm. The evaluation was carried out with a 0.25 m² sampling frame. At each point, a visual assessment of the total canopy cover percentage present in the frame was assigned and represented cover percentages were determined for each weed. For weed identification, a biotype was collected from each one, according to the usual herborization protocols. Samples were dried in an oven at 60°C for 48 hours and later identified in the Herbarium Joaquin Antonio Uribe (JAUM) of Botanical Garden

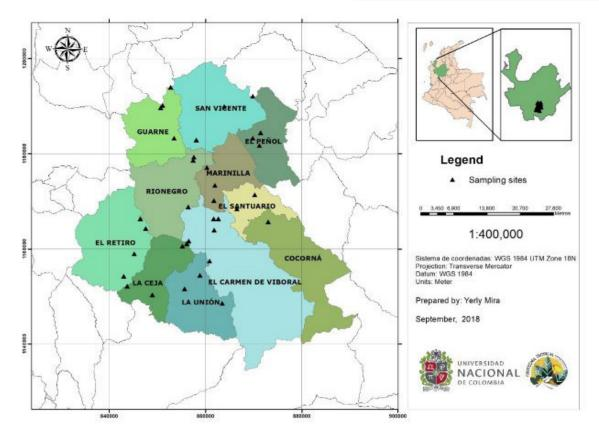


Figure 1. Geographic location and distribution of sampled farms in Antioquia, Colombia.

of Medellín, Antioquia, Colombia. A semi-structured interview was performed to determine the perception that each farmer had of the damage and problems caused by weeds present on their farms and the forms of weed management.

Ecological parameter (EP)

By presence or absence of weeds at each sampling point, their mean frequency of appearance was determined [Eq. 1] and from evaluation of the coverage percentage carried out in the field, the percentage of mean dominance of each species in each farm was estimated [Eq. 2]. For previous variables, their respective relative values were determined [Eq. 3 and 4]. Representativeness of the species in the floristic composition of each farm was determined through the value of EPi [Ec. 5] and, at the regional level of sampling as the average of EP value [Eq. 6] (Table 1).

Phytosanitary status of weeds (PS)

In weeds present sampling point, the presence or absence of symptoms of possible fungal foliar diseases was evaluated. In cases of presence, an individual was randomly selected as a representative of each species, and the type of foliar lesion present, the phenological state in which the plant was found

(vegetative, reproductive, senescent), and visual estimation of the percentage of affected area relative to the total area of the leaf were determined. For each farm, mean incidence values [Eq. 7] and foliar area affected by symptoms [Eq. 8]; as well as their respective relative values were estimated [Eq. 9 and 10]. For each weed, the mean PS value was established defined as the sum of incidence and relative affected foliar area weighted by the value of the phenological state (PS) of the symptomatic weed. For this, an arbitrary value of 2.0, 1.4, or 1.0 was assigned for symptoms detected in vegetative, reproductive, or senescent states, respectively. The PSi of weeds present in each farm [Eq. 11] and the PS at the level of the total sample were determined [Eq. 12] (Table 2).

Ecological importance and phytosanitary status of each weed species (EIPS)

For each weed, the EIPS was estimated as the sum of EP and PS. This value was used as a first filter, with which it was possible to remove those species that presented values below the third quartile, and the most relevant ones for the objective were preserved. This group of pre-selected species was analyzed by a third criterion called an agronomic parameter.

Table 1. Variables and relationships that were used to determine the ecological parameter (EP).

Variable	Formula	Equation [Eq.]
Frequency (F)	F = No. of sampling points with presence of species p Total number of points sampled x 100	[Eq. 1]
Dominance (D)	D = Coverage occupied by species p Total area of the sampling frame x 100	[Eq. 2]
Relative frequency (RF)	RF = $\frac{\text{Frequency of species } p}{\sum \text{Frequency of all species}} \times 100$	[Eq. 3]
Relative dominance (RD)	$RD = \frac{\text{Dominance of species p}}{\sum \text{Dominance of all species}} \times 100$	[Eq. 4]
Ecological parameter at farm level (EPi)	EPi=RF+RD	[Eq. 5]
Ecological parameter at the regional level (EP)	$EP = \frac{\sum_{i=1}^{n} EP_{i}}{n} ; where n=number of farms$	[Eq. 6]

Table 2. Values and formulas that were used to determine the phytosanitary status (PS).

Variable	Formula	Equation [Eq.]
Incidence (I)	$I = \frac{\text{No.of points with presence of symptoms in species p}}{\text{No.of sampling points with presence of species p}} x'$	[Eq. 7]
Severity (S)	$S = \frac{\text{Affected leaf area of species p(\%)}}{\text{Total leaf area of species p (\%)}} \times 100$	[Eq. 8]
Relative incidence (RI)	RI = $\frac{\text{Incidence in species p}}{\sum \text{Incidence in all species}} \times 100$	[Eq. 9]
Relative severity (RS)	RS = $\frac{\text{Affected leaf area in species p}}{\sum \text{Affected leaf area in all species}} \times 100$	[Eq. 10]
Phytosanitary status of weeds at farm level (PSi)	PSi=(RI+RS) x (ps) where ps= phenological state	[Eq. 11]
Phytosanitary status of weeds at the regional level (PS)	$PS = \frac{\sum_{i=1}^{n} FS_{i}}{n}$; where, n=number of farms	[Eq. 12]

Agronomic parameter of weeds (AP)

Through literature review, the degree of competence that each pre-selected weed may represent according to some of its biological attributes assigned under a rating of 0 (does not meet) or 10 (meets) was evaluated (Table 3). The final value of the biological

attribute (BA) was determined as the average of scores obtained in each item. Through the interviews carried out in the field to farmers, the average value of difficulty of agronomic management of weeds (AM) was determined, according to the perception by farmers, represented on a rating scale of 1, 5, or 10, corresponding to a minimum, medium, and high

198

difficulty, respectively. The final value of AP for each species corresponded to the average values of biological attributes and perception of agronomic management.

Analysis

The data obtained were analyzed using descriptive statistics.

RESULTS

Floristic composition

A total of 75 weed species were identified associated with crops in the east of Antioquia, Colombia with an average of 18 species per farm (Table 4). According to the taxonomic classification, 60% of identified species belong to Magnoliopsida class (dicotyledons) of plants grouped in 20 families, 37% to Liliopsida class (monocotyledons) with 4 families, and the remaining 3% distributed in Equisetopsida and Pteridopsida class with one family each (Table 4).

Ecological parameter (EP)

P. nepalensis stood out for jointly presenting the highest frequency (7.8%) and relative dominance (11.23%) in the community. In some plant species there was a lower frequency of appearance but with important dominance values in terms of the cover occupied within the region, such as P. clandestinum (RF = 1.6, RD = 4.5) and M. minutiflora (RF = 1.7, RD = 4.4) (Table 5). The twelve weeds with the highest EP value in the study area are shown in Figure 2, which together account for approximately 50% of the total parameter.

Phytosanitary status of weeds (PS)

S. oleraceus stood out due to its higher incidence (7.0%) and relative affected leaf area (9.2%), expressing symptoms mainly in the vegetative state (ps=1.5) (Table 5). O. latifolia presented the second-highest value of relative affected leaf area (7.4%); however, the incidence was lower. P. nepalensis, B. pilosa, and R. crispus presented a remarkable relative affected leaf area, with values of 5.8%, 5.8%, and 4.9% respectively; and in this case, with higher incidence values than O. latifolia, which is why the PS parameter places them above in the proposed rank. In general, 76% of weed population presented foliar symptoms of presumably fungal diseases and on average, 63% of these occurred in the senescent state (fs = 1.0 - 1.10), 35% in the reproductive state (fs= 1.11 - 1.40) and 3% in the vegetative state (fs= 1.41 - 2). The twelve species of weeds with the highest PS values are presented in Figure 3.

Ecological importance and phytosanitary status of weeds (EIPS)

In some species such as P. nepalensis, D. horizontalis, and S. oleraceus, there were simultaneously high ecological representation in the territory and remarkable symptomatic phytosanitary conditions, which allowed them to be located in the first places of the EIPS values (Table 5). In other cases, such as P. candidum with EP= 6.1 and PS= 1.3 values, occupying positions 10 and 39 respectively, which indicates that although it is a dominant species no notable disease symptoms were detected. The third quartile of the indicator (EIPS Q3 = 8.4) was used as the cut-off point, from which the corresponding upper group with 25% of the plants was conserved (Table 6). This group was represented by weeds with the highest value of EP and PS; however, the importance of considering other key aspects concerning weed management in crops is highlighted.

Agronomic parameter (AP)

R. crispus obtained the highest score in the five criteria (10 points), followed by M. minutiflora grass (8 points). Eight weeds reached an average value of 6 points, three an average value of 4, and six species an average value of 2. Among the species that farmers indicated with high management difficulty (> 8 points) were E. bonariensis, D. horizontalis, P. nepalensis, T. alata, P. paniculatum, P. clandestinum, and P. aquilinum (Table 6).

DISCUSSION

Among the attributes that contribute to the success in the ecological distribution and dominance of the species of the Poaceae family that stood out for presenting a greater ecological parameter, are the ease of adaptation, sexual and asexual reproduction,

Table 3. Criteria and scores were used to determine the agronomic parameter value (AP) for preselected weeds.

parameter value (AP) for preselected weeds.								
Distantial attribute (DA)	Rating							
Biological attribute (BA)	0	10						
Type of reproduction	Sexual	Sexual	, asexual					
Report of toxic and/or allelopathic characteristics	Not	Yes						
Report of resistance/ tolerance to herbicides	Not	Yes						
Canopy (Shading)	Not	Yes						
Origin	Native	Introduced						
Perception of agronomic		Rating						
management (AM)	Minimum	Medium	Maximum					
Agronomic management difficulty	1	5	10					

Table 4. Weed flora associated with crops Antioquia, Colombia.

Family	Scientific name					
Acanthaceae	Thunbergia alata Bojer ex Sims					
Amaranthaceae	Amaranthus dubius Mart. ex Thell.					
Apiaceae	Centella asiatica (L.) Urb.					
Araliaceae	Hydrocotyle umbellata L.					
	Acmella sp.					
	Ageratum conyzoides (L.) L.					
	Ambrosia artemisiifolia L.					
	Artemisia absinthium L.					
	Bidens pilosa L.					
	Emilia sonchifolia (L.) DC. ex DC.					
Asteraceae	Erechtites hieraciifolius (L.) Raf. Ex DC.					
	Erigeron bonariensis L.					
	Gallinsoga sp.					
	Hypochaeris radicata L.					
	Sonchus oleraceus L.					
	Taraxacum campylodes G.E.Haglund					
Brassicaceae	Cardamine hirsuta L.					
Diassicaccac	Raphanus raphanistrum L.					
Caryophyllaceae	Cerastium sp.					
caryophyttaccac	Drymaria cordata (L.) Willd. Ex Schult.					
Commelinaceae	Commelina diffusa Burm.f.					
Convolvulaceae	Ipomoea clavata (G. Don) Ooststr. Ex JF Macbr.					
Convolvulaceae	Ipomoea nill (L.) Roth					
	Cyperus odoratus L.					
C	Kyllinga brevifolia Rottb.					
Cyperaceae	Rhynchospora rugosa (Vahl) Gale					
	Scleria distans Poir.					
Dennstaedtiaceae	Pteridium aquilinum (L.) Kuhn					
Equisetaceae	Equisetum bogotense Kunth					
	Desmodium sp.					
Fabaceae	Mimosa albida Willd.					
	Trifolium repens L.					
Hypoxidaceae	Hypoxis decumbens L.					
	Gladiolus communis L.					
Iridaceae	Sisyrinchium micranthum Cav.					
Lamiaceae	Hyptis lantanifolia Poit.					
Lythraceae	Cuphea racemosa (Lf) Spreng.					
	Clidemia sp.					
Melastomataceae	Miconia theaezans Cogn					
c.ascomataceae	-					
	Tibouchina kingii Wurdack					

Oxalidaceae	Oxalis corniculata L.				
- Charicaceae	Oxalis latifolia Kunth				
	Plantago major L.				
Plantaginaceae	Plantago rugelli Decne.				
	Veronica persica Poir.				
	Andropogon leucostachyus Kunth				
	Anthoxanthum odoratum L.				
	Avena fatua L.				
	Axonopus compressus (Sw.) P.Beauv.				
	Axonopus scoparius (Flüggé) Kuhlm.				
	Brachiaria decumbens Stapf.				
	Chenchrus ciliaris L.				
	Cynodom nlemfuensis Vanderyst				
	Digitaria horizontalis Willd.				
D	Eleusine indica (L.) Gaertn.				
Poaceae	Holcus lanatus L.				
	Melinis minutiflora P.Beauv.				
	Panicum viscidellum Scribn.				
	Paspalum notatum Flüggé				
	Paspalum paniculatum L.				
	Paspalum candidum (Flüggé) Kunth				
	Pennisetum clandestinum Hochst. ex Chiov.				
	Pennisetum purpureum Schumach.				
	Setaria parviflora (Poir.) M.Kerguelen				
	Sporobolus indicus (L.) R.Br.				
	Persicaria nepalensis (Meisn.) Miyabe				
Polygonaceae	Persicaria segetum (Kunth) Small				
	Rumex crispus L.				
Portulacaceae	Portulaca oleraceae L.				
Rosaceae	Rubus urticifolius Poir.				
	Coccocypselum lanceolatum (Ruiz & Pav.)				
Rubiaceae	Gallium hypocarpium (L.) Endl. ex Griseb				
NuDiaceae	Richardia scabra L.				
	Spermacoce remota Lam.				
Verbenaceae	Verbena litoralis Kunth				

• • • •




Figure 2. Weeds of greater ecological importance associated with crops in Antioquia, Colombia. **A.** P. nepalensis. **B.** D. horizontalis. **C.** S. oleraceus. **D.** B. pilosa. **E.** C. odoratus. **F.** E. bonariensis. **G.** A. absinthium. **H.** H. radicata. **I.** C. nlemfuensis. **J.** P. candidum. **K.** P. clandestinum. **L.** M. minutiflora.

greater photosynthetic efficiency due to their C4 metabolism and the condition that some of these are foreign species, with great invasive potential. In the case of the species of the Asteraceae family, factors such as the high seed production capacity in comparison with other plant families, rapid growth, high germination power, and great ease of seed dispersal stand out, which, added to its intense reproduction cycles in a short time, results in a considerable increase in its permanence in crops and the enrichment of the soil seed bank (Ramesh et al., 2017) (Figure 2). According to the EP, P. nepalensis was the weed of greater importance and ecological distribution, apparently well adapted to this agroecological zone in recent years, with a special presence in cultivated areas and wetlands.

Regarding the phytosanitary status, S. oleraceus showed the highest incidence and early severity of symptoms; that is, in a vegetative state. This species has been commonly associated with pathogens such as Oidium sp., and Bremia lactuca L., (Vieira & Barreto, 2006). Concerning weed diseases, it is worth considering that, it is possible that the frequent fungicide application cycles that are carried out during the establishment and the first stages of crop growth, could be playing an indirect role in protecting weeds against the development of possible diseases, from the first stages of development of this. In this study, the only two plants that showed symptoms early in their life cycles; that is, in vegetative they were P. nepalensis and S. oleraceus. In this regard, it is possible to consider the occurrence of other




Figure 3. Symptoms of fungal diseases with greater occurrence on weeds associated with crops in Antioquia, Colombia. A. S. oleraceus. B. P. nepalensis C. B. pilosa. D. D. horizontalis. E. O. latifolia. F. R. crispus. G. M. minutiflora. H. C. odoratus. I. V. litoralis. J. P. paniculatum. K. E. bonariensis. L. C. diffusa.

potential factors such as resistance to fungicides, the susceptibility of plants in each phenological state to certain pathogens, environmental conditions during the sampling season, among other aspects that could be considered in the future research.

Although 24% of the population did not present any visible symptom of disease, there is a possibility that they may be asymptomatically harboring important pathogens, and/or that at the time of sampling the environmental conditions were not appropriate for the establishment of pathogenic fungi. On the other hand, the presence and severity of diseases in weeds present in crops are also influenced by anthropic decisions such as chemical versus organic management, frequency of fungicide application, planting distance, crop rotation, etc. To

date, no studies are yet known in Colombia that detail the severity with which diseases occur in different weed populations under field conditions. Therefore, the information reported here shows a wide area with exploration potential, which could serve to direct lines of research with different approaches for phytosanitary management and integrated management of weeds.

Concerning the agronomic management parameter, *E. bonariensis* was identified as the weed with the greatest difficulty to control by farmers, with a score of 9.4/10 (Table 6). Undoubtedly, an important factor in the difficulty of weed management is the tolerance and/or resistance of the plants to herbicides. *E. bonariensis* has been reported as resistant to the herbicides glyphosate and paraquat, in several

Table 5. Ecological parameter, phytosanitary status, and indicator of ecological importance and phytosanitary status of weeds associated with crops in Antioquia, Colombia.

Species	Ecological variables (%)		EP (3) (%)	Phyto	osanitary variable	PS ⁽⁷⁾ (%)	FIRE (8) (04)	
Species	RF ⁽¹⁾ (%)	RD (2) (%)	_ EP ^(%)	RI ⁽⁴⁾ (%)	RS ⁽⁵⁾ (%)	ps ⁽⁶⁾ (%)	_ PS \(\(\(\% \) \)	EIPS ⁽⁸⁾ (%)
P. nepalensis	7.8	11.3	19.2	6.8	6.8 5.8 1.5		18.8	38.0
S. oleraceus	5.0	5.0	9.9	7.1 9.2 1.5		1.5	23.6	33.5
D. horizontalis	4.6	7.2	11.8	5.8 4.4 1.4		14.1	25.9	
B. pilosa	4.2	4.5	8.8	5.6 5.8 1.3		14.9	23.7	
C. odoratus	4.2	4.2	8.4	3.4	4.0	1.3	9.5	17.9
R. crispus	2.5	2.6	5.1	4.1	4.9	1.3	11.4	16.4
M. minutiflora	1.7	4.4	6.0	3.4	4.3	1.3	9.7	15.7
E. bonariensis	4.2	3.3	7.5	3.2	2.9	1.3	7.8	15.3
O. latifolia	1.2	0.9	2.1	2.7	7.4	1.2	11.7	13.9
V. litoralis	2.6	2.3	4.9	3.6	3.2	1.2	8.3	13.2
H. radicata	2.9	3.8	6.7	2.6	2.6	1.2	6.5	13.1
P. paniculatum	1.9	2.6	4.5	3.2	3.7	1.2	8.2	12.7
A. absinthium	2.8	4.1	6.9	2.1	2.5	1.2	5.6	12.5
C. diffusa	2.7	2.1	4.8	2.7	2.6	1.3	7.0	11.8
P. aquilinum	2.0	3.0	5.0	2.6	1.9	1.2	5.7	10.7
K. brevifolia	3.8	1.1	4.9	1.9	2.8	1.1	5.2	10.1
P. clandestinum	1.6	4.5	6.1	1.6	0.7	1.2	2.9	9.0
Gallinsoga sp.	2.0	2.7	4.7	1.8	1.7	1.2	4.0	8.7
T. alata	1.3	2.1	3.4	2.8	1.4	1.2	5.0	8.4
C. nlemfuensis	4.0	2.2	6.2	0.8	0.5	1.1	1.4	7.5
P. candidum	4.3	1.8	6.1	0.5	0.7	1.1	1.3	7.4
S. indicus	1.1	1.2	2.3	2.9	1.3	1.1	4.8	7.1
H. lanatus	1.2	2.1	3.3	1.5	1.2	1.1	2.8	6.2
A. odoratum	1.0	1.3	2.3	1.8	1.3	1.1	3.4	5.7
C. racemosa	1.5	1.2	2.7	1.3	1.4	1.1	2.9	5.6
P. viscidellum	0.6	0.6	1.2	1.5	2.5	1.1	4.4	5.6
H. umbellata	0.8	0.7	1.5	1.8	1.4	1.2	3.8	5.3
S. remota	1.4	1.5	2.9	1.1	1.0	1.1	2.3	5.1
P. major	0.8	0.6	1.4	2.0	1.3	1.1	3.7	5.1
T. kingii	0.7	0.5	1.2	1.7	1.7	1.1	3.8	5.0
I. nill	1.1	1.3	2.3	1.5	0.7	1.2	2.5	4.9
E. sonchifolia	1.1	1.3	2.4	1.5	0.5	1.1	2.3	4.7
O. corniculata	1.4	0.9	2.3	0.9	0.5	1.1	1.6	3.8
S. micranthum	0.5	0.3	0.8	1.5	1.1	1.1	2.9	3.7
I. clavata	0.6	0.4	1.0	0.9	1.3	1.0	2.3	3.7
P. segetum	2.8	0.4	3.1	0.9	0.0	0.0	0.0	3.1
Desmodium sp.	2.8	0.3	3.0	0.0	0.0	0.0	0.0	3.0
A. conyzoides	1.0	0.7	1.8	0.8	0.3	1.1	1.2	2.9
P. purpureum	2.7	0.7	2.7	0.8	0.3	0.0	0.0	2.9
M. theaezans	0.3	0.1	0.5	0.0	1.0	1.1	2.0	
								2.5
A. dubius	0.7	0.5	1.2	0.6	0.5	1.1	1.2	2.4

Continua en la siguente página

Table 5. Ecological parameter, phytosanitary status, and indicator of ecological importance and phytosanitary status of weeds associated with crops in Antioquia, Colombia.

Species	Ecological variables (%)		EP (3) (%)	Phyto	osanitary variable	PS ⁽⁷⁾ (%)	EIPS ⁽⁸⁾ (%)		
Species	RF ⁽¹⁾ (%)	RD (2) (%)	EF ** (%)	RI ⁽⁴⁾ (%)	(%) RS ⁽⁵⁾ (%) ps ⁽⁶⁾ (%)		_ F3 ·· (%)	EIF3 ** (%)	
E. indica	0.4	0.4	0.8	0.3	1.1 1.0		1.4	2.2	
B. decumbens	0.3	0.6	0.9	0.6	0.7 1.0		1.4	2.2	
T. campylodes	0.6	0.4	1.0	0.8	0.8 0.3 1.1		1.2	2.2	
C. asiatica	0.8	0.5	1.3	0.5	0.3	1.1	0.8	2.1	
R. rugosa	0.3	0.4	0.7	0.6	0.7	1.0	1.3	2.1	
P. notatum	0.4	0.4	0.8	0.5	0.7	1.0	1.2	2.0	
T. repens	0.8	0.8	1.6	0.1	0.0	1.0	0.1	1.7	
Acmella sp.	0.4	0.2	0.5	0.5	0.6	1.0	1.1	1.7	
H. decumbens	0.5	0.2	0.7	0.2	0.6	1.0	0.8	1.5	
S. distans	0.2	0.2	0.4	0.6	0.4	1.0	1.0	1.4	
A. compressus	0.3	0.3	0.6	0.2	0.5	1.0	0.7	1.3	
P. oleraceae	0.4	0.3	0.7	0.5	0.1	1.0	0.6	1.3	
H. lantanifolia	0.1	0.1	0.2	0.3	0.6	1.0	1.0	1.2	
V. persica	0.5	0.7	1.1	0.0	0.0	0.0	0.0	1.1	
A. scoparius	0.1	0.2	0.4	0.3	0.3	1.0	0.6	1.0	
C. hirsuta	0.5	0.4	0.9	0.0	0.0	0.0	0.0	1.0	
E. bogotense	0.3	0.6	0.8	0.0	0.0	0.0	0.0	0.8	
G. communis	0.1	0.1	0.1	0.3	0.4	1.0	0.7	0.8	
Clidemia sp.	0.1	0.0	0.1	0.3	0.3	1.0	0.6	0.7	
A. artemisiifolia	0.3	0.3	0.6	0.0	0.0	0.0	0.0	0.6	
A. leucostachyus	0.1	0.1	0.1	0.3	0.1	1.0	0.5	0.6	
R. scabra	0.4	0.2	0.6	0.0	0.0	0.0	0.0	0.6	
P. rugelli	0.1	0.0	0.1	0.3	0.1	1.0	0.5	0.6	
S. parviflora	0.1	0.1	0.2	0.3	0.0	1.0	0.3	0.5	
R. urticifolius	0.3	0.2	0.5	0.0	0.0	0.0	0.0	0.5	
D. cordata	0.2	0.2	0.4	0.0	0.0	0.0	0.0	0.4	
Cerastium sp.	0.1	0.1	0.2	0.0	0.0	0.0	0.0	0.2	
G. hypocarpium	0.1	0.1	0.2	0.0	0.0	0.0	0.0	0.2	
C. ciliaris	0.1	0.1	0.2	0.0	0.0	0.0	0.0	0.2	
A. fatua	0.1	0.1	0.1	0.0	0.0	0.0	0.0	0.1	
C. lanceolatum	0.1	0.1	0.1	0.0	0.0	0.0	0.0	0.1	
R. raphanistrum	0.1	0.0	0.1	0.0	0.0	0.0	0.0	0.1	
E. hieracifolia	0.1	0.0	0.1	0.0	0.0	0.0	0.0	0.1	
M. albida	0.0	0.0	0.0	0.0	0.0	0.0	0.0	0.0	

⁽¹⁾ Relative frequency. (2) Relative dominance (3) Ecological parameter (4) Relative incidence (5) Relative severity (6) Phenological status. (7) Phytosanitary status. (8) Ecological importance and phytosanitary status of weeds.

countries of the world, including Colombia; these herbicides are precisely two of the most commonly used in the country's agriculture (Heap, 2021). Other characteristics that were associated with the difficulty of weed management are the ability to regrow after mechanical control, tolerance to acidic soils in the area, inefficiency in manual weeding, and

early reproduction. O. latifolia presented relevant participation in the structure of the plant community and significant levels of fungal infestation; However, it was known that farmers do not carry out control work on this weed, because they do not consider it a threat to crops, given its low size and superficial root system. The foregoing highlights the importance

Table 6. Rating of biological attributes, management difficulty, and agronomic parameter of weeds of greater importance in crops located in Antioquia, Colombia.

	Biological Attributes (*) (BA)						ent 'age	
Species	Sexual and asexual reproduction	Allelopathy or toxicity	Canopy generation	Herbicide resistance/ tolerance (**)	Foreign origin	Total (BA)	Agronomic management difficulty (AM) average	Agronomic parameter (AP)
R. crispus	10	10	10	10	10	10	6.9	8.5
D. horizontalis	10	10	0	10	0	6	9.2	7.6
P. nepalensis	10	0	0	10	10	6	8.9	7.4
T. alata	10	0	10	0	10	6	8.7	7.4
M. minutiflora	10	10	10	0	10	8	6.6	7.3
P. paniculatum	10	0	10	10	0	6	8.5	7.3
P. clandestinum	10	0	0	10	10	6	8.4	7.2
P. aquilinum	10	10	10	0	0	6	8.1	7.1
E. bonariensis	0	0	10	10	0	4	9.4	6.7
S. oleraceus	0	0	10	10	10	6	6.3	6.2
B. pilosa	0	10	10	10	0	6	6.2	6.1
A. absinthium	0	10	0	0	10	4	7.9	5.9
K. brevifolia	10	0	0	0	0	2	7.5	4.8
V. litoralis	0	10	10	0	0	4	5.3	4.7
C. odoratus	0	0	0	10	0	2	6.7	4.4
H. radicata	0	0	0	0	10	2	6.3	4.2
C. diffusa	10	0	0	0	0	2	6.1	4.1
Gallinsoga sp.	0	0	10	0	0	2	4.9	3.5
O. latifolia	10	0	0	0	0	2	1.9	2

(**) (Heap, 2021)

of considering agronomic management criteria within the methodology proposed in this research, since biological control studies, in general, must be directed to weeds that represent a real problem in agriculture. In this sense, it is recommended to consider for this objective, species whose MA value suggested in this methodology is greater than 5, as it was observed for the species R. Crispus, D. horizontalis, P. nepalensis, T. alata, M. minutiflora, P. paniculatum, P. clandestinum, P. aquilinum, S. oleraceus, E. bonariensis, B. pilosa, and A. absinthium (Table 6).

The methodology used made it possible to select weeds with ecological importance in the population, with the possibility of developing fungal diseases in situ, and that represents a management problem for crops present in the area of study. In research performed in non-agricultural scenarios, such as aquatic, conservation areas, reserves, etc., the choice of species to study may require considering

other aspects such as the range of infestation area, intraspecific variation, political or economic conflicts of interest, levels of invasion or displacement of native species, among others (Peschken & McClay, 1995). According to Cárdenas et al. (2017), T. alata, M. minutiflora, and P. aquilinum are classified as aggressive invasive species in Colombia with the ability to displace other native plants and/or to affect forests, grasslands, crops, fallows, and roads among others, which makes them target weeds of great interest.

Selected weeds have been widely studied, which allowed identifying fungi associated with them among which are: Microbotryum nepalense (Liro) Vánky, in P. nepalensis (Denchev & Denchev, 2017); Curvularia sp., in D. horizontalis (Flores et al., 2018); Cercospora bidentis E.J. in B. pilosa (Guatimosim et al., 2015); and Colletotrichum sp., in E. bonariensis (Bonacci et al., 2018). Additionally, in this same region of eastern Antioquia, "Author/a" (2021) reported the pathogenicity of Alternaria thunbergia EG Simmons & Alcorn, and Nigrospora sphaerica (Sacc.) EW Mason on the invasive plant T. alata and Didymella rumicicola (Boerema y Loeraker) Qian Chen e L. CaI., in R. crispus. This information supports the suitability of the choice of these plants for further biological control studies in Colombia, using phytopathogenic fungi as biocontrol agents.

CONCLUSION

This research allowed to contribute to the identification of weed plants of ecological and agronomic impact in the crops of the East of Antioquia, Colombia. Furthermore, according to the proposed methodology, twelve species were detected as potential plants for future biological control studies of weeds, through the use of fungal agents.

REFERENCES

Abbas, T., Zahir, A., Naveed, M., & Kremer, R.J. (2018). Limitations of existing weed control practices necessitate development of alternative techniques based on biological approaches. Advances in Agronomy, 147, 239–280. https://doi.org/10.1016/BS.AGRON.2017.10.005

Bonacci, M., Formento, A., Daita, F., Sartori, M., Etcheverry, M., Nesci, A., & Barros, G. (2018). Assessment of Fungal Pathogens Affecting the Weed Conyza bonariensis in Argentina. *Journal of Agricultural Science*, 10(3), 62. https://doi.org/10.5539/jas. v10n3p62

Cárdenas, B., Baptiste, M., y Castaño, N. (2017). Plantas exóticas con alto potencial de invasión en Colombia. Instituto de Investigación de Recursos Biológicos Alexander Von Humboldt. http://hdl.handle.net/20.500.11761/32935

Castro, A., Bortoluzzi, D., Lima, J., Porto, V., Marcuz, C., Machado, C., Camargo, R., Kuhn, R., Jacques, R., Guedes, J., & Mazzuti, M. (2017). Selection, isolation, and identification of fungi for bioherbicide production. Brazilian Journal of Microbiology, 48(1), 101–108. https://doi.org/10.1016/j.bjm.2016.09.004

- Denchev, T., & Denchev, C. (2017). Contributions to the smut fungi of Africa. 3. First record of Microbotryum polygoni-alati. Mycobiota, 7, 19–24. https://doi.org/10.12664/mycobiota.2017.07.04
- Flores, E., Rocha, P., & Rodrigues, G. (2018). Seeds of weeds as an alternative host of phytopathogens. Arquivos do Instituto Biológico 85, 1-7. https://doi.org/10.1590/1808 1657000972017
- Guatimosim, E., Pinto, H., Pereira, O., Fuga, C., Vieira, B., & Barreto, R. (2015). Pathogenic mycobiota of the weeds Bidens pilosa and Bidens subalternans. *Tropical Plant Pathology*, 40, 298–317. https://doi.org/10.1007/s40858-015-0040-x
- Heap, 2021. Current Status of the International Herbicide-Resistant Weed Database. International Survey of Herbicide Resistant Weeds. http://www.weedscience.org
- Holdridge, L. (1982). Ecología basada en zonas de vida. Journal of Chemical Information and Modeling, 53, 9. https://doi.org/10.1017/CBO9781107415324.004
- Instituto Colombiano Agustín Codazzi (IGAC). 2007. Estudio General de Suelos y Zonificación de Tierras en el Departamento de Antioquia. Instituto Geográfico Agustin Codazzi, (IGAC).
- Jabran, K., Mahajan, G., Sardana, V., & Chauhan, B. (2015).
 Allelopathy for weed control in agricultural systems.
 Crop Protection, 72, 57-65. https://doi.org/10.1016/j.cropro.2015.03.004
- Peschken, D.; McClay, A. 1995. Picking the target: A revision of McClay's scoring system to determine the suitability of a weed for classical biological control. Lincoln University, Canterbury, New Zealand, pp. 137-143. https://library.ndsu.edu/ir/bitstream/handle/10365/2835/549pes95

Ramesh, K., Matloob, A., Aslam, F., Florentine, S., & Chauhan, B. (2017). Weeds in a changing climate: Vulnerabilities, consequences, and implications for future weed management. Frontiers in Plant Science, 8(2), 1–12. https://doi.org/10.3389/fpls.2017.00095

- Rao, A., Singh, R., Mahajan, G., & Wani, S. (2020). Weed research issues, challenges, and opportunities in India. Crop Protection, 134, 104–273. https://doi.org/10.1016/j.cropro.2018.02.003
- Scavo, A., & Mauromicale, G. (2020). Integrated weed management in herbaceous field crops. *Agronomy*, 10(4), 466. https://doi.org/10.3390/agronomy10040466
- Schwarzländer, M., Hinz, H., Winston, R., & Day, M. (2018). Biological control of weeds: an analysis of introductions, rates of establishment and estimates of success, worldwide. BioControl, 63, 319–331. https://doi.org/10.1007/s10526-018-9890-8
- Triolet, M., Guillemin, J., Andre, O., & Steinberg, C. (2019). Fungal-based bioherbicides for weed control: a myth or a reality? Weed Research, 60(3), 60–77. https://doi.org/10.1111/wre.12389
- Vieira, B., & Barreto, R. (2006). First Record of Bremia lactucae Infecting Sonchus oleraceus and Sonchus asper in Brazil and its Infectivity to Lettuce. *Journal of Phytopathology*, 154(2), 84-87. https://doi.org/10.1111/j.1439-0434.2006.01064.x
- Zohaib, A., Abbas, T., & Tabassum, T. (2016). Weeds Cause Losses in Field Crops through Allelopathy. *Notulae Scientia Biologicae*, 8(1), 47–56. https://doi.org/10.15835/nsb.8.1.9752