

Journal of Management and Economics for Iberoamerica

Research article

# Economic impacts of agricultural policy responses to the outbreak of COVID-19

Dora Elena Jiménez <sup>©</sup>

Associate professor, Department of Economics, Universidad Nacional de Colombia – Sede Medellín, Medellín, Colombia. djimen0@unal.edu.co

Adrián Saldarriaga-Isaza\* 👨

Associate professor, Department of Economics, Universidad Nacional de Colombia – Sede Medellín, Medellín, Colombia. casaldarriagai@unal.edu.co

#### Abstract

The aim of this article is to evaluate the general economic impact of the policies focused on the agricultural sector decreed by the Colombian government within the State of Economic, Social, and Ecological Emergency to mitigate the negative effects of the COVID-19 pandemic on this sector. We use a computable general equilibrium model, calibrated with a social accounting matrix that was expanded to focus on specific crops and considered different sizes of agricultural production units. We find that, in general, this set of policies does not have adverse effects but increases the agricultural production of the units receiving the incentives, especially of small and medium-sized farms. In turn, they also increase the demand for unskilled labor, rural households' disposable income, and consumption compared with pre-covid levels. The results are conditional on the options to finance this set of policies. Also, depending on the financing option, the income gap between rural and urban areas could either narrow or widen.

Keywords: Covid-19; agricultural policy; distributional effects.

# Repercusiones económicas de las políticas agrícolas en respuesta al brote de COVID-19

#### Resumen

El objetivo de este artículo es evaluar el impacto económico de las políticas económicas enfocadas al sector agropecuario, decretadas por el gobierno colombiano en el marco del Estado de Emergencia Económica, Social y Ecológica con el fin de mitigar los efectos negativos de la pandemia COVID-19 en este sector. Utilizamos un modelo de equilibrio general computable, calibrado con una matriz de contabilidad social que se expandió para enfocarnos en algunos cultivos del sector agrícola, considerando además diferentes tamaños de las unidades de producción agrícola. Encontramos que, en general, este conjunto de políticas no tiene efectos adversos, pero aumenta la producción agrícola de las unidades que reciben los incentivos, especialmente de las unidades de producción pequeñas y medianas, lo que también aumenta la demanda de mano de obra no calificada, el ingreso disponible y el consumo de los hogares rurales a niveles pre-covid. Los resultados están condicionados a las opciones para financiar este conjunto de políticas. Además, dependiendo de la opción de financiamiento, la brecha de ingresos entre las áreas rurales y urbanas podría reducirse o ampliarse.

Palabras clave: Covid-19; política agrícola; efectos distributivos.

## Implicações económicas das políticas agrícolas em resposta ao surto de COVID-19

# Resumo

O objetivo deste artigo é avaliar o impacto econômico das políticas econômicas focadas no setor agropecuário, decretadas pelo governo colombiano no âmbito do Estado de Emergência Econômica, Social e Ecológica, a fim de mitigar os efeitos negativos da pandemia COVID-19 neste setor. Usou-se um modelo de equilíbrio geral computável, calibrado com uma matriz de contabilidade social que foi expandida para focar em algumas plantações do setor agrícola, considerando também diferentes tamanhos de unidades do setor agropecuário. Constatou-se que, em geral, esse conjunto de políticas não tem efeitos adversos, mas aumenta a produção agrícola das unidades incentivadas, principalmente das pequenas e médias unidades produtivas, o que também aumenta a demanda por mão de obra não qualificada, a renda disponível e o consumo das famílias rurais em níveis pré-covid. Os resultados estão condicionados às opções de financiamento desse conjunto de políticas. Além disso, dependendo da opção de financiamento, a diferença de renda entre as áreas rurais e urbanas pode ser reduzida ou ampliada.

Palavras-chave: Covid19; política agrícola; efeitos distributivos.

\* Corresponding author.

JEL classification: Q18: C68: D58

How to cite: Jiménez, D. E. & Saldarriaga-Isaza, A. (2022). Economic impacts of agricultural policy responses to the outbreak of COVID-19. Estudios Gerenciales, 38[163], 200-210. https://doi.org/10.18046/j.estger.2022.163.4924

DOI: https://doi.org/10.18046/j.estger.2022.163.4924

Received: 08-07-2021 Accepted: 07-03-2022 Available online: 22-06-2022



#### 1. Introduction

The COVID-19 pandemic is one of the most serious challenges humankind is facing, not only due to its effects on health, but also to the economic and social breakdown that comes with it. This pandemic caused an economic shutdown in many countries. Initially and mostly, it affected the agriculture and food sectors closed restaurants and schools—thus leading to a rise in unemployment and reductions in the demand of certain commodities (Laure, 2020). Nevertheless, global food consumption has not been considerably affected due to the demand inelasticity of most agricultural products and the short duration of the strongest part of the shock (Elleby, Pérez, Adenauer, and Genovese, 2020) despite income losses and local supply chain disruptions associated with the pandemic (Arellana, Márquez and Cantillo, 2020).

In Latin America, production and investment shrank 7% and 20% in 2020, respectively (CEPAL, 2021), and the unemployment rate is expected to increase to 13.5% (Bárcena and Cimoli, 2020). This would lead to an increase of 28 million people living in poverty (CEPAL, 2020), thus reversing global poverty reduction efforts (The Economist, 2020). However, this contrasts with the stable or increasing demand for labor in some essential emergency response sectors such as health, agriculture, food supply chain, pharmaceuticals, and energy supply (CEPAL-OIT, 2020).

In Colombia, the economic activity dropped 6.8% in 2020, monetary poverty grew 6.8 percentage points to 42.5%, and income inequality increased as well. Nevertheless, rural poverty decreased 4.6 percentage points to 42.9%. Provided the lockdown restrictions, Bonet, Ricciulli-Marín, Pérez-Valbuena, Galvis-Aponte, Haddad, Araújo, and Perobelli (2020) estimate that the economic losses would have ranged between USD \$1.2 billion and USD \$16 billion per month¹ with differentiated regional impacts since some regions are more vulnerable than others.

By sectors— although the short-term decline was evident, e.g., in services and mining— the initial expectation for the agricultural sector was less clear. ANIF (2020) forecasted a growth of 2.5% in this sector due to the household prioritization of these goods during the crisis, while Botero and Montañez (2020) foresaw a decrease of 5% during 2020. The agricultural sector in Colombia grew 2.8% during 2020. However, several farmers, particularly small ones, were severely hit by the lockdown. The closure of commercial establishments, hotels, and educational institutions, and the drop in household income caused a decrease in the domestic demand for some agricultural products. For example, according to FEDEPAPA, the closure of hotels and restaurants caused a 30% drop in the demand for

potatoes. Therefore, there was a decrease in prices and production of some agricultural products because of excess supply in local markets.

The medium and long-term effects of the COVID-19 pandemic are still not clear, and much less is known about the post-pandemic economic and social recovery options. Among them, some authors see agriculture as a promising sector, considering not only its demand for labor but also because of food security (IDN, 2020; LOOP, 2020; Okonji, 2020). To tackle the economic effects of the pandemic in countries' food production and distribution chain, governments worldwide have implemented different policies. These include more cooperation between customs and border control authorities, suspension of tariff payments, and other protectionist policies; support for small farmers in financial, technical, and sanitary issues; as well as logistical challenges such as the use of non-invasive monitoring mechanisms to speed up the clearance of goods (Aday and Aday, 2020; Bochtis, Benos, Lampridi, Marinoudi, Pearson, and Sørensen, 2020; Giordano and Ortiz, 2020; Escobar, Penagos, Albacete and García, 2020).

In Colombia, within the framework of the declaration of the State of Economic, Social, and Ecological Emergency (SESEE), the national government arranged several incentives to support households and provide incentives to employers to prevent layoffs and encourage production. In general, almost half of the 112 measures introduced by the Colombian government to deal with this pandemic were economic policies (Marriner and Becerra, 2020). For instance, unconditional cash transfer for emergency assistance to poor households had a positive effect on their well-being (Londoño-Vélez and Querubín, 2021). Some of these incentives were aimed at the agricultural sector. In regard to this set of policies, Marrine and Becerra (2020) highlight that access to credit benefited large companies the most, i.e., 94% of the loans were granted to large agricultural firms.

Previous literature has extensively discussed the economic effects of the Covid-19 lockdown on agricultural markets (e.g., Elleby et al., 2020), and described different policies proposed to mitigate these effects le.g., Adeeth Cariapa, Kumar Acharya, Ashok Adhav, Sendhil and Ramasundaram, 2021; Pan, Yang, Zhou, and Kong, 2020). However, the analysis of their social and economic impacts has received less attention. Only one study that examined the impact of assistance measures on India's farming was found (Varshney, Kumar, Mishra, Rashid, and Joshie, 2021). In this paper, we aim to evaluate the general economic impact of the government's economic policies in the framework of the SESEE, focusing on the agricultural sector. This will allow us to know whether and how government policies can mitigate the negative impact of the pandemic on it.

We are interested in measuring the impact of economic policies aimed at the agricultural sector's recovery

<sup>1</sup> Average currency exchange rate 2020: 3693 COP\$/US\$

<sup>2</sup> Colombian Federation of Potato Producers.

on the Colombian economy and the distributional effects between rural and urban areas. Among these policies there are economic incentives for agricultural sector workers and aid for social benefit payments, a program to support the transport of perishable agricultural and livestock products, and a zero tariff for corn imports. We analyze the effects of this set of policies considering some options for financing them. The objective of this analysis is to contrast the impacts of the different financing sources on the economy to identify the one with less negative effects on the economic performance and on the distribution of income between rural and urban households.

The remainder of the paper is organized as follows: Sections 2 and 3 present some background and the methodology, respectively. Then, in Section 4, we present the main results and in Section 5 the discussion and policy implications of these results. Section 6 provides the conclusions.

# 2. Background

To control the pandemic, restaurants, hotels, educational institutions, and commerce in general have been closed. More than a year after the first strict confinement was decreed, several restrictions remain. Therefore, the total GDP fell by 6.8% in 2020. The most affected economic sectors were construction; mining and quarrying; trade; and artistic, entertainment, and recreational activities with decreases in production of 27.7%, 15.7%, 15.1%, and 11.7%, respectively. In contrast, the financial sector grew 2.1% and the agricultural sector grew 2.8% (see Figure 1).

Financial entities had profits of USD \$3,9 billion in 2020 (Superintendencia Financiera de Colombia, 2020). The financial sector's huge profits during the pandemic can be partly explained by some of the benefits obtained by companies in 2020. Despite an income tax surcharge on the financial sector of 4% in 2020 and 3% for 2021 and 2022, they also benefited with an income tax reduction that went from 33% in 2019 to 30% in 2022 (Congreso de la República, 2019). Likewise, the Central Bank of Colombia reduced banks' reserve requirements by USD \$2.5 million, and the government requested those financial entities to invest that money in Internal Public Debt Securities, which would give them a profit of USD \$135 million (Gómez, 2020).

In the agricultural sector in 2020, fishing and aquaculture, crops, cattle, and forestry presented growth rates of 22.1%, 4.8%, 1.7%, and 1.6%, respectively, while coffee production fell 10.5%. Regarding other representative crops in Colombia, there was a decrease in corn production of 7.8% (Fenalce, 2021), and potatoes of 5.1% (Fedepapa, 2021). Finally, rice (Fedearroz, 2021) and cassava (Ministerio de Agricultura, 2021) production grew 14.7% and 1.5%, respectively.

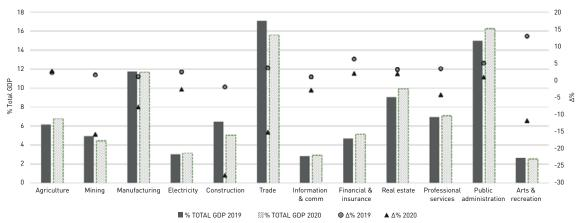
On the other hand, because of the pandemic, there has been a significant decrease in the internal demand of agricultural commodities. For example, the hospitality and food service sector — one of the main consumers of agricultural commodities — decreased its output by 36.8%. Additionally, although the demand for food is inelastic, the loss of household income has also caused a significant reduction in their demand for food. It is estimated that between March and October 2020, the household income fell by USD \$7.6 million (ANDI, 2020). Consequently, by March 2021, only 68.8% of households consumed three meals per day, compared to 90.4% of households in the same month in 2020 (DANE, 2021a).

Consequently, there was an excess supply of some crops such as cassava, rice, corn, and potatoes, which are consumed domestically, causing a drop in their price. In the case of coffee, despite a drop in its production, exports grew by 5.5%, and coffee growers obtained significant returns because of the rise in the price of coffee on the world market and the devaluation of the Colombian peso. Overall, 352,000 jobs were lost in rural areas (DANE, 2020); therefore, a drastic decrease in rural household income and an increase in poverty could be expected. However, in rural areas, the percentage of people living in monetary poverty decreased, going from 47.5% in 2019 to 42.9% in 2020 (DANE, 2021b).3 According to DANE, this is attributed to the mitigation effects of social programs and monetary aid implemented due to the pandemic, which was greater in rural areas (El Tiempo, 2021).

The policies designed to mitigate the negative impacts of the pandemic in the rural sector in Colombia were the following:

- Subsidy for peasant labor (Decree 486 of 2020). In total, about COP \$40 billion (USD \$10.8 million) were given to peasants over 70 years old who are not covered by any other government benefits; around 500,000 peasants received this subsidy. It is aimed to supplement the income necessary for the subsistence of workers and agricultural producers in compulsory isolation.
- Subsidy for farmers for service premium payments (Decree 803 of 2020). The government should pay 50% of the service premium to formal peasant workers who earn a minimum wage. The subsidy benefits around 4.2 million peasant laborers with an investment close to COP \$924 billion (USD \$250 million). With this policy, the national government assumes part of the labor obligations in charge of employers to protect and maintain formal employment.

<sup>3</sup> However, according to Fedesarrollo, this decrease in rural monetary poverty is also due to a change in the definition of rural poverty. The National Administrative Department of Statistics – DANE – reduced the poverty line defining rural poverty by 5.3%, going from COP \$ 210,969 (USD\$ 57) in 2019 to COP \$ 199,828 (USD\$ 54) in 2020 [Mejía, 2021].



**Figure 1.** Colombian GDP by sector, 2019-2020 Source: DANE (2016), authors' calculations.

- Subsidy to cover the interest rate and financial costs and expenses associated with agricultural credit operations (Decree 486 of 2020). This subsidy is intended to ease liquidity constraints in rural areas, which would allow small and medium producers to recover from the effects of lockdown. Especially, the policy considered (i) the commissions of the Agricultural Guarantee Fund estimated at a value of COP \$24,326 billion (USD \$6.6 million); and (ii) the percentage of financial commissions for access to the Special Lines of Credit, estimated at COP \$285 million (USD \$77,173).
- Subsidy to small farmers for the transport of perishable agricultural and livestock products (Decree 131 of 2020). The program has a budget of COP \$33.5 billion (USD \$9 million) to support 50% of the average cost of transportation of products such as potatoes, cassava, livestock, and fish produced by small farmers. The objective of this policy is to contribute to the supply of agricultural products in the centers of national consumption, and consequently to protect the income of agricultural producers.
- Economic Reactivation Plan for the Agricultural Sector (Decree 168 of 2020). With a budget of COP \$32.6 billion (USD \$8.8 million), the plan focuses on small agricultural producers and includes the purchase or rental of machinery and equipment to facilitate harvesting, post-harvesting, and storage of agricultural products. It also includes help for repairs and basic related adjustments to small productive infrastructure. This plan aims to contribute to the general economic reactivation of the agricultural sector and to guarantee food security and supply of agricultural products and inputs.
- Subsidy for small potato farmers (Decree 263 of 2020). The fall in the demand for potatoes generated a drop in its average price, which caused losses in profitability for small producers. The program has a budget of COP \$30 billion (USD \$8 million) to support the commercialization of potatoes produced

- by small farmers. The program aims to mitigate the negative effects on the income of small potato producers.
- Productive Alliances for Life. This program seeks to connect small rural producers with a formal commercial ally who buys part of or all the production and participates in the entire process. With a budget of COP \$41 billion (USD \$11 million), the national government expects to ensure the commercialization and income of small rural producers.
- Tariff elimination for the import of some agricultural raw materials (Decree 523 of 2020). During the first months of the pandemic, it was difficult to import some raw materials such as corn, sorghum, and soybeans; thus generating a deficit in the domestic market and negatively impacting the production costs of some goods in the basic family basket. The temporary elimination of tariff for corn and other raw material imports aims to guarantee an adequate functioning of the supply system and food safety.

## 3. Methodology

A Social Accounting Matrix (SAM) of 2014 was built with information from the Integrated Economic Accounts (IEA) and the Supply and Use Tables (SUT) (DANE, 2014a, 2014b). Together, the IEA and the SUT provided information on production, added value, intermediate consumption, income, exports, imports, taxes, and government consumption. In the second stage, using data from the 2014 national agricultural census (DANE, 2016), the SAM was expanded to focus on the rural sector. The SAM with agricultural sector disaggregation allowed us to focus on the effects of the policy on four crops—corn, cassava, rice, and potatoes—and cattle, based on the share of each crop in the total crop output.

Additionally, a national household survey was used to single out two representative households, one rural and one urban. To split agricultural activities into small, medium, and large production units, we used informa-

tion from INCORA<sup>4</sup> (1996) and IGAC<sup>5</sup> (2012). Hence, the information on agricultural activities was classified according to the size of the agricultural production units as large, medium, and small. Provided that cost structures differ across the different production technologies (small, medium, large), we used the RAS method (Trinh and Viet, 2013) to balance the SAM applying two constraints: (a) known totals from the supply and use tables (i.e., total intermediate input and factor demand by aggregated activities), and (b) the output value by firm size.

Finally, we used information from the national household survey and income and the expenditure survey to divide the labor factor in the SAM into skilled and unskilled labor, and each of these divisions into either rural or urban households. According to the demographic census of 2018, 23% of households are rural and 77% live in urban areas. The gross exploitation surplus of the original SAM was divided into capital, land, and natural resources used in livestock, fishing, and forestry by using information derived from the Global Trade Analysis Project (GTAP) database. For the division of the gross operating surplus into skilled and unskilled labor, capital, and land, we also turn to the Colombian SAM built by GTAP. In this database, there is no croplevel information; therefore, the same labor-capital ratio is present in all crops.

With this SAM, we simulated the effects of the COVID-19 pandemic and the policies already described in section 2 by using a single-country static Computable General Equilibrium (CGE) model. This tool is widely used to understand the welfare effects of economic policy, since by describing the behavior of producers and consumers and the links between them, it allows determining the distributional effects of an external shock. Recently, it has become an important instrument for different research on Covid-19, the agricultural sector, and food security (Beckman and Countryman, 2021; Laborde, Martin and Vos 2021; Beckman, Baquedano, and Countryman 2021; Swinnen, and Vos, 2021; Zidouemba, Kinda and Ouedraogo, 2020).

CGE models adopt a Walrasian equilibrium with perfect competition in all markets and the economic agents are rational. Firms produce goods and services and demand factors of production. Households earn their income from the sale of labor and capital and spend it on goods and services, pay taxes, and save. The State collects taxes to finance its spending and investment. Finally, goods and services are exchanged with the rest of the world. We adapted the CGE model developed by Decaluwé, Lemelin, Maisonnave, and Robichaud (2013) by focusing on the crop sector — considering large, medium, and small farms — and incorporating other extensions that allow us to understand the behavior of the Colombian economy. These extensions are described in Jiménez, Saldarriaga-Isaza, and Cicowiez (2021).

The model includes the following three options for capital and land:

- a) Capital and land are fixed and specific for each sector (K-fix).
- b) Capital and land are mobile between sectors (K-mob).6
- c) Land is mobile between sectors and capital has a horizontal supply curve (infinite supply) (K-sup).

The shocks introduced in the models are the following:

- Total factor productivity: We model the subsidy to cover the interest rate and financial costs and expenses associated with agricultural credit operations as an increase in total factor productivity (Echavarría, Villamizar-Villegas, Restrepo-Tamayo, and Hernández-Leal, 2018). According to our calculations, this policy would have an impact of 6% on the total factor productivity.
- Subsidy for labor: Subsidies for peasant labor and subsidies for farmers for service premium payments are considered as a labor subsidy. These subsidies create an increase in the demand for labor, especially unskilled. According to our calculations, subsidies for peasant labor generate a positive impact on the demand for labor of 0.187%, and the subsidy for service premium payments has an impact of 2.618%.
- Subsidy for production: We model the subsidy for small farmers for the transport of perishable agricultural and livestock products, productive alliances for life, and the subsidy for small potato farmers as a reduction on the tax rate on production since these policies reduce production. We estimate that the transport subsidy for small farmers leads to a reduction of 0.19% on the tax rate, productive alliances for life leads to a reduction of 0.61%, and the subsidy for small potato farmers leads to a reduction of 3.9%.
- Subsidy for capital: The economic reactivation program for the agricultural sector is modeled as a subsidy for capital, since this program includes the purchase of machinery and aid to improve the productive infrastructure in small and medium production units in the agricultural sector. According to our calculations, the policy would generate a reduction in the agricultural sector's capital tax rate of 1.0065%.
- Tariff reduction: Zero tariff for corn imports: The implementation of policies aimed at the agricultural sector creates an increase of 1% in the public spending. The effects of the set of policies are measured by first considering the scenario of the negative shock of the pandemic in the agricultural sector (Covid scenario) according to the shocks already shown in section 2.

<sup>4</sup> Instituto Colombiano de la Reforma Agraria.

<sup>5</sup> Instituto Geográfico Agustín Codazzi.

We analyze the effects of the set of policies considering two financing sources: direct taxes on households (taxhouse) and taxes on the financial sector (tax-fin). The objective of this analysis is to contrast the impacts on the economy of the different financing sources to identify the source with less negative effects on economic performance and on the distribution of income between rural and urban households. Both types of taxes have been in the national policy discussion on progressive tax reforms. Specific tax collection from the financial sector is politically feasible due to the reasons mentioned in section 2. Indirect taxes on commodities are not analyzed because they are considered regressive (Decoster, Loughrey, O'Donoghue and Verwerft, 2010).

## 4. Results

Table 1 shows the effects of different financing sources on some macroeconomic indicators for three capital options. When the capital is fixed (K-fix), taxhouse and tax-fin have a positive impact on rural and urban consumption. Likewise, there is a positive impact on household disposable income, especially for rural households. Finally, there is also a growth in the GDP. Regarding the other two options (K-mob and K-sup), taxhouse and tax-fin yield results similar to those found in the fixed capital option; they are higher due to greater flexibility, especially in the K-sup scenario.

Crops such as cassava, corn, potatoes and rice, and cattle benefit from some subsidies aimed at small agricultural producers. In the K-fix scenario, tax-house and tax-fin make the output of all crops and cattle growth (see Table 2). The elimination of tariffs causes an increase in corn imports (see Table 3). Despite this, the policy makes corn output to increase as well. However, the greater domestic supply of these commodities would cause a fall in their domestic price, since a significant percentage of their output is destined for the domestic market. One of the sectors that benefits the most from the drop in prices is hospitality and food services, as they are some of the main consumers of these commodities. Finally, this sector has grown significantly may be due to the post-pandemic economic reactivation (see Table 2).

In the K-mob scenario, tax-house and tax-fin positively impact output but less than when capital is fixed. Although this option assumes that the land can be used for different crops, each one requires special natural conditions. This intrinsic characteristic of the crops is considered in our SAM when we analyze their regional distribution. In the K-sup, due to the assumption of greater flexibility, there is a slightly higher growth than in the K-fix and K-mob scenarios in the output of crops and in the hospitality and food services sector (see Table 2).

Table 1. Macroeconomic indicators for two different public spending financing sources.

		Tax-house				
Variable	K-fix*	K-mob*	K-sup*	K-fix*	K-mob*	K-sup*
Urban-Household consumption	8.11	8.32	12.81	8.05	8.24	14.47
Rural-Household consumption	3.96	5.16	8.17	4.09	5.33	7.3
Urban disposable income	2.19	3.53	6.18	2.18	3.52	6.81
Rural disposable income	6.23	10.43	17.35	6.64	10.97	13.92
GDP at market prices	6.16	6.88	9.26	5.88	6.24	9.83

<sup>\* %</sup> change w.r.t. Covid scenario

K-fix, K-mob, and K-sup denote capital and land are fixed, capital and land are mobile, and land mobile and horizontal supply curve for capital, respectively.

Source: own elaboration.

Table 2. Change in the aggregate output of crops of some commodities for two different public spending financing sources.

Product		Tax-house		Tax-fin					
	K-fix*	K-mob*	K-sup*	K-fix*	K-mob*	K-sup*			
Cassava-small	12.7	11.1	13.9	12.7	11.1	14.6			
Potato – small	17.6	16.5	19.6	17.6	16.5	20.2			
Corn	11.1	9.5	12.5	11.1	9.5	13.1			
Rice	10.9	9.1	12.0	10.9	9.0	12.7			
Other crops	11.4	9.8	12.7	11.4	9.8	13.3			
Cattle	9.8	9.5	12.6	9.8	9.5	13.2			
Hospitality and food	33.2	30.7	35.2	33.2	30.7	36.4			

<sup>\* %</sup> change w.r.t. Covid scenario

K-fix, K-mob and K-sup denote fixed capital and land, mobile capital and land, and land mobile and horizontal supply curve for capital, respectively

Source: own elaboration.

Table 3. Change in the quantity of imported corn (%)

Scenario	Direct	Finance
K-fix	5.63	5.64
K-mob	8.28	8.31
K-sup	12.50	13.07

Source: own elaboration.

On the other hand, cassava, corn, potato, and rice crops have a high demand for unskilled labor. Therefore, the increase in production must be accompanied by an increase in the demand for unskilled labor in both urban and rural areas. K-fix, tax-house, and tax-fin causes an increase in the demand for unskilled labor in these crops in both rural and urban areas. The demand for skilled labor also increases in both rural and urban areas; however, this increase in demand is lower than that of unskilled labor (see Tables 4 and 5). Regarding cattle, there is also an increase in the demand for skilled and unskilled labor, but lower compared to crops, because cattle raising is intensive on land.

With both financing options in K-mob, the demand for unskilled and skilled labor increased in both urban and

rural areas. In this case, the growth in the demand for labor is lower compared to the case when capital is fixed, which is a consequence of the lower increase in crops and cattle output. Finally, in the K-sup scenario with respect to K-fix and K-mob, the demand for unskilled and skilled labor increased in both urban and rural areas because of the output increase in this scenario.

Finally, Figure 2 shows the impact of policies on the diverse sources of household income for the two financing options. When capital is fixed, both labor and capital income show positive but relatively small growth. For rural households, regarding both financing options, their total income grows by 0.07%, while urban ones grow only 0.01%. Nevertheless, total household income recovers to pre-covid levels.

On the other hand, when capital is mobile, the impact is a little higher with tax-house, although not very significant, with an increase of 0.11% in total rural household income and 0.02% for urban households. Moreover, with tax-fin both rural and urban household income grows by only 0.02%. In general, the growth in total income would depend on the financing option, especially in rural households (see Figure 3).

Table 4. Changes in urban and rural labor demand (%) financing through tax-house.

Product		K-fix*				K-mob*				K-sup*			
	Skille	Skilled labor		Unskilled labor		Skilled labor		Unskilled labor		Skilled labor		ed labor	
	Urb	Rur	Urb	Rur	Urb	Rur	Urb	Rur	Urb	Rur	Urb	Rur	
Cassava	8.6	8.5	9.3	7.0	8.2	8.4	8.0	5.1	11.3	11.7	11.0	7.6	
Potato	14.5	14.5	15.3	12.8	13.7	14.0	13.5	10.5	17.0	17.4	16.6	13.1	
Cattle	5.1	5.1	5.8	3.6	5.6	5.9	5.5	2.7	9.1	9.5	8.8	5.5	
Other crops	7.1	7.1	7.8	5.6	7.0	7.3	6.8	4.0	10.2	10.6	9.9	6.5	
Rice	8.7	8.6	9.4	7.1	7.8	8.1	7.7	4.8	11.0	11.3	10.6	7.3	
Corn	6.8	6.7	7.5	5.2	6.7	7.0	6.6	3.7	9.9	10.3	9.6	6.3	

<sup>\* %</sup> change w.r.t. Covid scenario

K-fix, K-mob, and K-sup denote fixed capital and land, mobile capital and land, and land mobile and horizontal supply curve for capital, respectively.

Source: own elaboration.

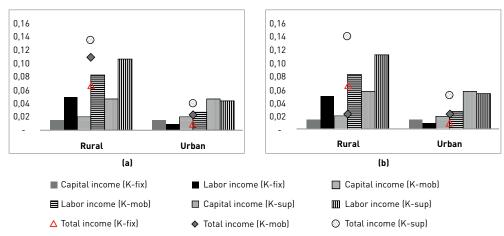
Table 5. Changes in urban and rural labor demand (%) financing through tax-fin.

Product		K-	fix*			K-m	nob*		K-sup*			
	Skilled labor		Unskilled labor		Skilled labor		Unskilled labor		Skilled labor		Unskilled labor	
	Urb	Rur	Urb	Rur	Urb	Rur	Urb	Rur	Urb	Rur	Urb	Rur
Cassava	8.6	8.5	9.3	7.0	8.2	8.4	8.0	5.1	11.8	12.5	11.4	8.3
Potato	14.5	14.5	15.3	12.8	13.7	14.0	13.5	10.5	17.5	18.2	17.1	13.7
Cattle	5.1	5.1	5.8	3.6	5.6	5.9	5.5	2.6	9.7	10.4	9.3	6.2
Other crops	7.2	7.1	7.9	5.6	7.0	7.2	6.8	4.0	10.7	11.4	10.3	7.2
Coffee	14.2	14.1	14.9	12.5	83.6	84.0	83.4	78.4	73.3	74.4	72.7	67.8
Rice	8.7	8.6	9.4	7.1	7.8	8.1	7.7	4.8	11.5	12.2	11.1	8.0
Corn	6.8	6.7	7.5	5.2	6.7	7.0	6.6	3.7	10.4	11.1	10.0	6.9

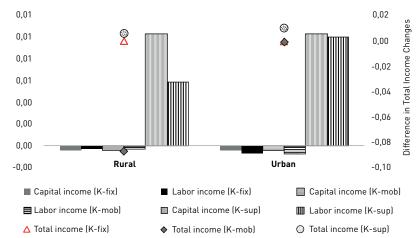
<sup>\* %</sup> change w.r.t. Covid scenario

K-fix, K-mob, and K-sup denote fixed capital and land, mobile capital and land, and land mobile and horizontal supply curve for capital, respectively.

Source: own elaboration.



**Figure 2.** Change [%] in household income financing through *tax-house* (a), and *tax-fin* (b) Source: own elaboration.



**Figure 3.** Differences in percent changes between *tax-fin and tax-house* Source: own elaboration.

# 5. Discussion

The outbreak of COVID-19 affected the global economy, particularly the agriculture and food sectors in many countries. To tackle these effects, governments in different countries have implemented several agricultural and food policies. Gruère and Brooks (2021) analyzed the measures taken by fifty-four countries during the first months of the pandemic, thus finding significant differences among the emphasis, scope, and regional diversity of policies between emerging and OECD member countries. Emerging countries focused their attention on trade and product flows, coordination, and food assistance, and more particularly on measures that were urgent and necessary to safeguard workers and ensure the minimum functioning of the agriculture value chains. By contrast, OECD countries relied more on support measures, either as agriculture and food sector support, sector-wide and institutional measures, or labor measures. However, the literature on the economic and social impact of these policies is scarce. To the best of our knowledge, this study is the first to evaluate the general economic effects of the government policy response to this pandemic. There is only one study that analyzes the impact of the assistance package in the agricultural sector in India (Varshney et al., 2021). Therefore, it is important to determine if these policies could have the desired effects and their extent — questions that we try to answer in this article.

As shown in Section 4, the set of policies that the Colombian government issued to mitigate the impacts of the pandemic on the agricultural sector may have some positive effects on employment, the disposable income, and consumption of rural households. The set of policies analyzed in this paper lead to an increase in the production of the main agricultural products well above 10% after the shock produced by the COVID-19 pandemic. Especially, the policy focused on small potato farmers can help restore the life quality of peasants severely affected by it. On average, these small farmers may increase their production by 17% after the event.

In general, total production would increase by 4.41% and the GDP would increase by more than 5%. The labor demand also increases, especially in the rural sector,

which benefits the most from these policies. In particular, their implementation increases the demand for unskilled labor in rural areas. These changes in labor demand cause an increase in households' disposable income, especially rural, which in turn increases consumption. Both are recovering to pre-covid levels.

It is possible to think that each policy may have either an effect lower than that expected or no effect at all. Nevertheless, instead of analyzing each policy, we analyzed them simultaneously since we see them as a package of complementary plans and programs whose aim is to support the recovery of the agricultural sector during and after the pandemic. Moreover, in view of the results of the different scenarios of capital mobility considered in our simulations, the effects of the policy would hold not only in the short-term, but also in a post-covid long-term scenario where all the capital needs are met.

Any policy that the government implements has a cost which must be financed with taxes at some point in time; thus, its budget deficit and the real investment demand can be kept. Among the options to finance this increase in the public expenditures are direct taxes to either households or specific economic sectors, or indirect taxes on commodities. The latter is considered regressive as it could reduce the consumption, specially of lower income classes. The former type of taxes, on the other hand, can be progressive and has been part of recent tax reforms. For instance, the one passed by the congress in 2019 already had established an income tax surcharge on the financial sector. From our results, under both financing options considered and for the policies analyzed, the growth in total income is higher for rural households regarding the considered financing options, which allows to reduce the income gap between rural and urban areas. However, this effect is a little higher when the set of policies is financed with a tax increase in the financial sector.

## 6. Conclusions

In this research we examined the set of policies that the Colombian government issued to mitigate the economic impacts of the COVID-19 pandemic on the agricultural sector. In general, we find that, as expected, these policies have positive effects on employment, particularly unskilled labor, the disposable income, and consumption of rural households, which recover to pre-covid levels. However, the changes in production of agricultural commodities make their prices fall. This variation in prices benefit consumers and some sectors such as hospitality and food services, but also offset the effect on rural households' income.

Moreover, the results would hold both in the shortterm and the long-term. Nevertheless, considering the time by which the policies were implemented, these results entail a combination of both the policies and the end of the strong phase of the lockdown. This is also true conditional on the two financing options considered here. For instance, the growth in total income for rural households is higher only with one of the financing options. Others such as indirect taxes on commodities might have different effects on welfare. Provided that poverty is more pronounced in rural areas, rural households' welfare might fall should the agricultural policies be financed through this type of tax.

## Conflict of interest

The authors declare no conflict of interest.

## Acknowledgment

This research work was carried out with financial support from Universidad Nacional de Colombia (HER-MES code 50123). Assistance provided by Sebastián Ospina and Emmy Oyola is appreciated.

#### References

Aday, S. & Aday, M. (2020). Impact of COVID-19 on the food supply chain. Food Quality and Safety, 4(4), 167-180.

https://doi.org/10.1093/fqsafe/fyaa024

Adeeth Cariappa, AG, Kumar Acharya, K., Ashok Adhav, C., Sendhil, R. & Ramasundaram, P. (2021). Impact of COVID-19 on the Indian agricultural system: A 10-point strategy for post-pandemic recovery. Outlook on Agriculture, 50(1), 26-33. https://doi.org/10.1177/0030727021989060

Arellana, J., Márquez, L. & Cantillo, V. (2020). COVID-19 outbreak in Colombia: An analysis of its impacts on transport systems. *Journal of Advanced Transportation*, 2020, 8867316. https://doi.org/10.1155/2020/8867316

ANIF (2020). Crecimiento del PIB en el primer trimestre de 2020: el efecto del virus se sintió con fuerza. Retrieved on May 18, 2021, from: https://www.anif.com.co/informe-semanal/crecimiento-del-pib-en-el-primer-trimestre-de-2020-el-efecto-del-virus-se-sintio-con-fuerza/

ANDI (2021). Colombia: balance 2020 y perspectivas 2021. Retrieved on May 18, 2021, from: http://www.andi.com.co/Uploads/Balance%20 2020%20y%20perspectivas%202021\_637471684751039075.pdf

Bárcena, A. & Cimoli, M. (2020). Asimetrías estructurales y crisis sanitaria: el imperativo de una recuperación transformadora para el desarrollo sostenible en América Latina y el Caribe. *Revista CEPAL*. 132. 18-46.

Beckman, J. & Countryman, A.M. (2021). The importance of agriculture in the economy: Impacts from COVID-19. *American Journal of Agricultural Economics*, 103(5), 1595-1611. https://doi.org/10.1111/ajae.12212

Beckman, J., Baquedano, F. & Countryman, A. (2021). The impacts of COVID-19 on GDP, food prices, and food security. *Q Open, 1*(1), qoab005. https://doi.org/10.1093/qopen/qoab005

Bochtis, D., Benos, L., Lampridi, M., Marinoudi, V., Pearson, S. & Sørensen, C.G. (2020). Agricultural workforce crisis in light of the COVID-19 pandemic. *Sustainability*, *12*(19), 8212. https://doi.org/10.3390/su12198212

Bonet, J., Ricciulli-Marín, D., Pérez-Valbuena, J., Galvis-Aponte, L., Haddad, E., Araújo, I. & Perobelli, F. (2020). *Impacto económico regional del Covid-19 en Colombia: un análisis insumo-producto.* Retrieved on May 18, 2021, from:

https://repositorio.banrep.gov.co/handle/20.500.12134/9843.

- Botero, J. & Montañez, F. (2020). Efectos en la economía colombiana del COVID-19: Un análisis de equilibrio general computable. Retrieved on May 18, 2021, from: https://www.eafit.edu.co/escuelas/economiayfinanzas/cief/Documents/informe-especial-2020-abril.pdf.
- CEPAL (2020). Dimensionar los efectos del COVID-19 para pensar en la reactivación. Retrieved on May 18, 2021, from: https://www.cepal.org/sites/default/files/publication/files/45445/S2000286\_es.pdf
- CEPAL (2021). Financiamiento para el desarrollo en la era de la pandemia de COVID-19 y después. Retrieved on May 18, 2021, from: https://www.cepal.org/sites/default/files/publication/files/46710/S2100064\_es.pdf
- CEPAL-OIT (2020). El trabajo en tiempos de pandemia: desafíos frente a la enfermedad por coronavirus (COVID-19). Retrieved on May 18, 2021, from: https://www.cepal.org/sites/default/files/publication/files/45557/S2000307 es.pdf
- Congreso de la República de Colombia (2019). Ley 2010 de 2019.
- Decoster, A., Loughrey, J., O'Donoghue, C. & Verwerft, D. (2010). How regressive are indirect taxes? A microsimulation analysis for five European countries. *Journal of Policy Analysis and Management*, 29(2), 326-350. https://doi.org/10.1002/pam.20494
- DANE (2014a). Cuentas Nacionales. Cuentas Económicas Integradas. Retrieved on May 18, 2021, from: https://www.dane.gov.co/files/investigaciones/boletines/pib/cuentas-nal-anuales/cuentas-economicas-integradas-2014-2019p.xls
- DANE (2014b). Cuentas Nacionales. Cuadro de Oferta y Utilización. Retrieved on May 18, 2021, from: https://www.dane.gov.co/files/investigaciones/boletines/pib/cuentas-nal-anuales/oferta-utilizacion-precios-constantes-2006-2014.xlsx
- DANE (2016). 3er Censo Nacional Agropecuario, la mayor operación estadística del campo colombiano en los últimos 45 años, Tomo 2 Resultados. Retrieved on May 18, 2021, from: https://www.dane.gov.co/files/images/foros/foro-de-entrega-de-resultados-y-cierre-3-censo-nacional-agropecuario/CNATomo2-Resultados.pdf
- DANE (2020). Gran encuesta integrada de hogares. Retrieved on May 18, 2021, from: https://www.dane.gov.co/index.php/estadisticas-portema/mercado-laboral/empleo-y-desempleo/geih-historicos
- DANE (2021a). Encuesta de pulso social. Retrieved on May 18, 2021, from: https://www.dane.gov.co/index.php/estadisticas-por-tema/ encuesta-pulso-social
- DANE (2021b). Pobreza monetaria en Colombia. Retrieved on May 18, 2021, from: https://www.dane.gov.co/files/investigaciones/condiciones\_vida/pobreza/2020/Presentacion-pobreza-monetaria\_2020.pdf
- Decaluwé, B., Lemelin, A., Maisonnave, H. & Robichaud, V. (2013). *PEP-1-1: The PEP standard single-country, static CGE model*. Retrieved on June 18, 2020, from:
  - https://www.pep-net.org/pep-1-1-single-country-static-version
- Echavarría, J.J., Villamizar-Villegas, M., Restrepo-Tamayo, S. & Hernández-Leal, J.D. (2018). Impacto del crédito sobre el agro en Colombia: Evidencia del nuevo censo nacional agropecuario. In J.J. Echavarría, M. Villamizar-Villegas & S. Restrepo-Tamayo (Eds), Superando barreras: El impacto del crédito en el sector agrario en Colombia (pp. 41-72). Bogotá: Banco de la República.
- El Tiempo (2021). Las razones por las que en el campo sí bajó la pobreza en 2020. Retrieved on May 18, 2021, from: https://www.eltiempo.com/economia/sectores/por-que-en-el-campo-si-bajo-la-pobreza-en-2020-584976.
- Elleby, C., Pérez Domínguez, I., Adenauer, M. & Genovese, G. (2020). Impacts of the COVID-19 pandemic on the global agricultural markets. *Environmental and Resource Economics*, 76, 1067-1079. https://doi.org/10.1007/s10640-020-00473-6
- Escobar, G., Penagos, Á., Albacete, M. & García, D. (2020). Los efectos del Covid-19 en el abastecimiento de alimentos: un primer análisis. Retrieved on May 18, 2021, from: https://webnueva.rimisp.org/wpcontent/uploads/2020/04/02-Covid-19-Abastecimiento.pdf
- Fenalce (2021). Estadísticas Fenalce. Retrieved on May 18, 2021, from: https://www.fenalce.org/alfa/pg.php?pa=60

- Fedearroz (2021). Estadísticas arroceras. Retrieved on May 18, 2021, from: http://www.fedearroz.com.co/new/apr\_public.php.
- Fedepapa (2021). *Histórico de precios de la papa*. Retrieved on May 18, 2021, from: https://fedepapa.com/historico-precios-de-la-papa/
- Giordano, P. & Ortiz de Mendívil, C. (2020). Cómo la política comercial puede ayudar a evitar una crisis alimentaria ante la pandemia de COVID-19. BID Resumen de Políticas, DB -PB- 337. http://dx.doi.org/10.18235/0002420
- Gómez, J. (2020). La inmoral utilidad de los bancos en plena pandemia. Retrieved on May 18, 2021, from: https://www.semana.com/la-inmoral-utilidad-de-los-bancos-en-plena-pandemia-columna-de-jairo-gomez/671157/
- Gruère, G. & Brooks, J. (2021). Viewpoint: Characterising early agricultural and food policy responses to the outbreak of COVID-19. Food Policy, 100, 1-12. https://doi.org/10.1016/j.foodpol.2020.102017
- IGAC Instituto Geográfico Agustín Codazzi (2012). Atlas de la distribución de la propiedad rural en Colombia. Bogotá: Imprenta Nacional de Colombia.
- IDN (2020). Agriculture sector 'most promising' post-COVID-19 pandemic, says Padjadjaran University economist. Retrieved on May 18, 2021, from: https://www.idnfinancials.com/news/34108/agriculturesector-most-promising-post-covid-pandemic-padjadjaranuniversity-economist
- INCORA Instituto Colombiano de la Reforma Agraria (1996). Resolución No. 041: Determinación de las extensiones para las UAFs.
- Jiménez, D., Saldarriaga-Isaza, A. & Cicowiez, M. (2021). Distributional and economy-wide effects of post-conflict agricultural policy in Colombia. European Review of Agricultural Economics, advanced article. https://doi.org/10.1093/erae/jbab020
- Laborde, D., Martin, W. & Vos, R. (2021). Impacts of COVID-19 on global poverty, food security and diets: Insights from global model scenario analysis. *Agricultural Economics* 52, 375-390. https://doi.org/10.1111/agec.12624
- Larue, B. (2020). Labour issues & COVID-19. Canadian Journal of Agricultural Economics, 68, 231-237. https://doi.org/10.1111/cjag.12233
- Londoño-Vélez, J. & Querubín, P. (2021). The Impact of emergency cash assistance in a pandemic: Experimental evidence from Colombia. *The Review of Economics and Statistics*. https://doi.org/10.1162/rest\_a\_01043
- LOOP (2020). Government looks to agriculture as part of post-COVID-19 plan. Retrieved on May 18, 2021, from: https://www.looptt.com/content/gopee-scoon-looksagriculture-part-post-covid-19-plan.
- Marriner, K. & Becerra, L. S. (2020). Acciones de respuesta ante el Covid-19 en Brasil y Colombia: ¿Ayuda para quién? *Análisis Jurídico Político*, 2(4), 49 73. https://doi.org/10.22490/26655489.4240
- Mejía, L.F. (2021). ¿Qué tanto cayó la pobreza rural en Colombia? Retrieved on May 18, 2021, from:
  - https://www.eltiempo.com/economia/sectores/opinion-que-tanto-cayo-la-pobreza-rural-en-colombia-589337
- Ministerio de Agricultura y Desarrollo Rural (2021). Subsector productivo de la yuca. Dirección de Cadenas Agrícolas y Forestales. Retrieved on May 18, 2021, from: https://sioc.minagricultura.gov.co/Yuca/Documentos/2019-06-30%20Cifras%20Sectoriales.pdf
- Okonji, A. (2020). Opportunities for agriculture amidst COVID-19. Retrieved on May 18, 2021, from: https://www.asareca.org/news/opportunities-agriculture-amidst-covid-19.
- Pan, D., Yang, J., Zhou, G. & Kong, F. (2020). The influence of COVID-19 on agricultural economy and emergency mitigation measures in China: A text mining analysis. *PLOS ONE*, *15*(10), e0241167. https://doi.org/10.1371/journal.pone.0241167
- Superintendencia Financiera de Colombia (2020). Actualidad del sistema financiero colombiano. Retrieved on May 18, 2021, from: https://img.lalr.co/cms/2021/02/26171631/Informe-de-Actualidad-del-Sistema-Financiera-de-diciembre-de-2020.pdf.

- Swinnen, J. & Vos, R., [2021]. COVID-19 and impacts on global food systems and household welfare: Introduction to a special issue. Agricultural Economics, 52(3), 365-374. https://doi.org/10.1111/agec.12623
- The Economist (2020). *The great reversal*. Retrieved on May 18, 2021, from: https://www.economist.com/international/2020/05/23/covid-19-is-undoing-years-of-progress-incurbing-global-poverty
- Trinh, B. & Viet, D. (2013). A Short note on RAS method. *Advances in Management and Applied Economics*, 3(4), 133-137.
- Varshney, D., Kumar, A., Mishra, A., Rashid, S. & Joshie, P. [2021]. India's COVID-19 social assistance package and its impact on the agriculture sector. *Agricultural Systems*, 1859, 103049. https://doi.org/10.1016/j.agsy.2021.103049
- Zidouemba, P.R., Kinda, S.R. & Ouedraogo, I.M. (2020). Could Covid-19 worsen food insecurity in Burkina Faso? *The European Journal of Development Research*, 32, 1379-1401.
  - https://doi.org/10.1057/s41287-020-00324-6