Permeation properties of Concrete Added with a Petrochemical Industry Waste

Propiedades de permeación de concretos adicionados con un residuo de la industria petroquímica

Nancy Torres-Castellanos¹, Janneth Torres-Agredo², and Ruby Mejía-de-Gutierrez³

ABSTRACT

The aim of this study is to evaluate the permeation properties of concrete added with a residue of a petrochemical industry located in Colombia, called *catalytic cracking catalyst residue* (FCC). Concrete samples with 10, 20 and 30% of FCC incorporated as cement replacement were evaluated. As reference materials, concrete without addition and concrete added with 20% of metakaolin (MK) were used. MK is a high performance pozzolan of chemical composition similar to the FCC. The properties studied, in addition to the compressive strength, were: water absorption by total immersion, porosity, surface absorption and capillary sorption. The results showed that the concrete added with FCC and MK had similar behavior, and were slightly higher than the control sample. The total absorption and porosity were below 5% and 10% respectively for all samples; this means that the incorporation of the addition reduces the permeability of concrete. In this sense, FCC is considered as a good alternative for producing more durable concrete, being the optimum percentage, 10% cement replacement.

Keywords: Fluid catalytic cracking, metakaolin, pozzolanic additions, blended concrete, permeation properties, durability. **RESUMEN**

El objetivo de este estudio es evaluar las propiedades de permeación de concretos adicionados con un residuo de una industria petroquímica localizada en Colombia, llamado residuo de catalizador de craqueo catalítico (o FCC, por sus siglas en inglés). Se evaluaron concretos con 10, 20 y 30% de FCC incorporado como reemplazo del cemento. Como materiales de referencia se utilizaron concreto sin adición y concreto adicionado con 20% de metacaolin y una puzolana de alto desempeño que presenta composición química similar al FCC. Además de la resistencia a la compresión, las propiedades estudiadas fueron la absorción de agua por inmersión total, la porosidad, la absorción superficial y la absorción capilar. Los resultados mostraron que los concretos adicionados con FCC y MK tuvieron un comportamiento similar, y fueron ligeramente superiores a la muestra control. La absorción total y la porosidad estuvieron por debajo del 5% y 10%, respectivamente para todas las muestras, esto significa que la incorporación de la adición contribuye a una menor permeabilidad. En este sentido, el FCC se considera una buena alternativa para producir concretos durables. A su vez, se recomienda utilizar un porcentaje del 10% como reemplazo del cemento.

Palabras clave: Catalizador de craqueo catalítico, metacaolín, adiciones puzolánicas, concreto adicionado, propiedades de permeación, durabilidad.

Received: June 23rd 2016 Accepted: July 31st 2017

Introduction

The exposure to chloride ions is the main cause of degradation of the concrete reinforced structures. Chloride ions dissolved in water can permeate through concrete; this could lead to various defects of the structure such as corrosion of reinforcement, cracking and spalling (Aguirre & Mejía de Gutiérrez, 2013; Fernández & Palomo, 2009). The presence of capillary pores and air voids influences concrete permeability to a large extent. Therefore, a durable concrete should have low permeability. An excess of water, expressed as a high water/binder ratio, produces an increase in the amount of capillary pores when evaporation happens, especially those connected with the exterior (Delagrave, 1996; Mehta & Monteiro, 1998). Additionally, during the life service of concrete, the high porosity compromises the physical-mechanical properties of concrete and its permeability (Detwiler & Mehta, 1989).

Therefore, to assess the durability properties of concrete, it is necessary to study the transport mechanisms of fluids and substances from the outside and into the material by some tests such as permeability, porosity and absorption.

How to cite: Torres-Castellanos, N., Torres-Agredo, J., and Mejía-de-Gutiérrez, R. (2017). Permeation properties of Concrete Added with a Petrochemical Industry Waste. *Ingeniería e Investigación*, 37(3), 23-29. DOI: 10.15446/ing.investig.v37n3.58609



Attribution 4.0 International (CC BY 4.0) Share - Adapt

¹ Civil Engineer. Doctoral student in Science and Technology of Materials, Universidad Nacional de Colombia, Bogotá. Affiliation: Associate Professor, Escuela Colombiana de Ingeniería. E-mail: nancy.torres@escuelaing.edu.co

² Materials Engineer. Universidad del Valle, Ph.D. Affiliation: Associate Professor, Universidad Nacional de Colombia, Palmira, Grupo de Investigación Materiales y Medio Ambiente, GIMMA. E-mail: jtorresa@unal.edu.co

³ Chemist, Universidad del Valle, Ph.D. Affiliation: Titular Professor, Universidad del Valle, Grupo de Investigación Materiales Compuestos (CENM). E-mail: ruby.mejia@correounivalle.edu.co

To enhance the ability of concrete to withstand the different mechanisms of degradation such as the chloride permeability or the sulfates attack, it's necessary to involve supplementary cementitious materials, which partially replace the Portland cement. These are responsible for the pozzolanic reaction characterized by the consumption of calcium hydroxide $Ca(OH)_2$, allowing them to form calcium silicate hydrates (CSH) (Talero, 1986). The rising of this phase, promotes lower porosity, and an improvement in durability and resistance properties (Mehta & Monteiro 2006; Taylor, 1967).

Metakaolin (MK) is a type of calcined clay which is one of the most used and studied supplementary cementitious materials. MK is obtained by the calcination of kaolinitic clay at a controlled temperature of 700°C. It presents a high reactivity and excellent pozzolanic properties, due to its chemical composition, amorphous structure and high specific surface (Caldarone, 1994; Kakali et al., 2001; Razak & Wong, 2005; Torres et al., 2007). It has been demonstrated that when MK is used as a partial replacement of cement, it accelerates the hydration of Portland cement and reduces the content of calcium hydroxide in the concrete mix, while it improves permeability resistance and shows lower values of porosity, water absorption and sorptivity ((Asbridge et al., 2001; Borosnyói, 2016; Caldarone, 1994; Khatib & Clay, 2004; Mejía de Gutiérrez et al., 2004)). This material has been recommended for use in the production of ultra-high performance concretes and self-compacting concrete (Badogiannis et al., 2015; Tafraoui et al., 2016).

On the other hand, a residue of the petrochemical industry, called spent fluid catalytic cracking catalyst (FCC), has been studied in the last few years. This industrial residue comes from the catalytic cracking units, which can be found in petroleum refineries. Once the catalyst loses its natural activation properties, it is replaced by a new one, and the product is assumed as a waste material (Agamez, 2006). The FCC is mainly composed by silica and alumina. It can be useful as raw material for the elaboration of new materials. Once an FCC's catalyst is disposed in the refining process, there is the possibility of incorporating it in the production of mortars and concrete as pozzolanic additions (Antiohos *et al.*, 2006; Pacewska *et al.*, 2002a; Payá *et al.*, 2012a).

Different authors have reported that the reactivity level of the FCC is as high, as the one of pozzolan type, and act as an accelerator for the hydration of cement. This is evident in short periods of curing. In Portland Cement added with FCC, a greater production of CSH and a lower one of calcium hydroxide were found. This was due to the high reactivity of the material (Borrachero *et al.*, 2002; Jung-Hsiu *et al.*, 2003; Pacewska *et al.*, 2002a). Similar results have been found by Trochez *et al.*, 2010; Torres_*et al.*, 2012b, showing that the residue of the catalytic cracking catalyst presents a high reactivity. This assertion results evident in the consumption of calcium hydroxide, which comes from cement hydration. That behavior was optimized with the percentage represented by the addition, and the curing time. Additionally, in the evaluation of the hydration process of cement with FCC, it has been reported as principal products, the CSH gel, ettringite, CAH and CASH; compounds similar to the ones reported in the MK-Cement system (Payá *et al.*, 2003).

FCC presents pozzolanic characteristics comparable to Metakaolin (Borrachero *et al.*, 2002; Payá *et al.*, 2001b; Pinto *et al.*, 2007; Soriano, 2008; Trochez *et al.*, 2010). Given the similarities of these two materials, a pilot program was developed in order to assess some properties that are influential in durability, including the total absorption, porosity, initial superficial absorption and capillary absorption. Concrete mixes were elaborated with partial replacement of FCC regarding Portland Cement (0%, 10%, 20% and 30%) and their behavior was compared with concrete mixes containing 20% of MK, at different curing ages.

Experimental Procedure and Materials

Materials

Portland Cement (PC) was used for concrete preparation. Spent fluid catalytic cracking catalyst (FCC) and Metakaolin (MK) were used as supplementary materials. FCC was supplied by a Colombian petroleum company (Ecopetrol, Cartagena). The chemical and physical characteristics of these materials are presented in Table 1.

Table 1.	Chemical	and physical	characteristics	of the FCC, MK and	
cement used					

Characterístics	Cement (PC)	МК	FCC			
Chemical composition (%)						
SiO ₂	19,43	53,38	48,09			
Al_2O_3	4,00	43,18	41,57			
Fe ₂ O ₃	3,61	0,43	0,91			
CaO	64,46	0,05	0,22			
MgO	1,52	0,35	0,13			
K ₂ O	0,39	1,11	0,09			
TiO ₂	0,34	0,59	0,85			
Loss on Ignition	2,58	0,52	2,19			
Physical characteristics						
Density (kg/m³)	3,13	2,50	2,63			
Average Particle Size (µm)	16,07	7,53	18,00			
Pozzolanic Activity index, 28 days		92,9	97,4			

Source: Authors

The chemical composition of the FCC was determined by X-Ray Fluorescence (XRF) using a Philips MagixPro PW–2440 spectrometer fitted with a rhodium tube. In this table is observed that the FCC is composed almost entirely by silica and alumina, with a chemical composition similar to Metakaolin. The pozzolanic activity was determined according to ASTM C618 standards; it requires a minimum pozzolanic activity index of 75% at 28 days of curing to consider a material as a pozzolan. All the raw materials were used under that parameter.

The FCC used in this study is partially amorphous, and its crystalline components are a faujasite type zeolite, kaolinite and quartz. In contrast, the MK used in this research, is predominantly of amorphous shape, with traces of quartz as the only crystalline phase (Torres *et al.*, 2012a, Torres *et al.*, 2012b; Trochez *et al.*, 2010).

Preparation of concrete mixes

A control concrete mixture (0% addition) was made along with four concrete mixtures added with the proportions shown in Table 2. In these four mixes, the cement was partially replaced with the addition, 10, 20, 30% FCC and 20% MK. The coarse aggregate had maximum nominal size of 12,7 mm, nominal density of 2 668 kg/ m³, unit weight of 1 542 kg/m³ and absorption of 3,0%. Sand had nominal density of 2 679 kg/m³, unit weight of 1 667 kg/m³, absorption of 2,1% and a fineness modulus of 2,84. A constant water-to-binder ratio (w/b) of 0,5 was used. Therefore, it was necessary to incorporate a high efficiency superplasticizer, due to the reduced workability of the mixtures. It is noted, that the binder is represented by cement addition. This w/b was selected, based on the durability requirements specified in the Colombian Earthquake Resistant Construction Code NSR-10, item C.4.2. Specimens were cured in water saturated with $Ca(OH)_{2}$ at room temperature for periods up to 180 days.

Table 2. Proportion of materials in concrete mixtures

Mixture	Control	FCC-10%	FCC-20 %	FCC-30 %	MK-20 %
Materials:					
Cement (kg/m ³)	380	342	304	266	304
FCC (kg/m ³)	0	38	76	114	0
MK (kg/m³)	0	0	0	0	76
Coarse aggregate (kg/m ³)	950	850	950	950	950
Fine aggregate (kg/m³)	777	777	777	777	777
w/b ratio	0,5	0,5	0,5	0,5	0,5
Superplasticizer (L/m ³)	0,83	1,00	1,34	1,82	1,36

Source: Authors

Tests and methods

The test of absorption and porosity was made according to ASTM C642 – "Standard Test Method for Density,

Absorption, and Voids in Hardened Concrete", in cylindrical specimens on 75 mm diameter and 150 mm high. The Initial superficial absorption (ISAT) test was developed under the specified in the BS 1881-208 "Testing concrete recommendations for the determination of the initial surface absorption of concrete" standard. The initial surface absorption rate is a parameter that allows the measurement of the amount of water that gets inside the concrete by time unit and surface. It is a very useful test for the determination of the absorption speed, in the coating zone of the structure. The measurement of this property was done on 150 mm diameter and 100 mm high cylinders, for all the mixtures in study, and the different stages of the test; stipulated in the experimental program. The capillary absorption test was done according to ASTM C1585 - "Standard Test Method for Measurement of Rate of Absorption of Water by Hydraulic-Cement concretes", over concrete slices 100mm diameter, and 50mm high, at curing ages of 28, 56, 90 and 180 days. In general, the samples were pre-conditioned by drying at 60 °C until constant weight was reached.

Results and discussion

Mechanical properties

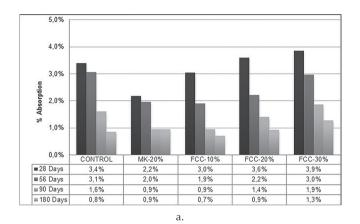
The compressive strength at 28 days of curing was 46,6 MPa, 47,5 MPa, 40,0 MPa and 43,7 MPa for concretes added with 10, 20, 30% FCC and 20% MK, respectively. At 90 days the strength increased up to 51 MPa for concrete blended with 10% FCC, this value was approximately similar to that reported for the control and added with 20% MK. At 180 days of curing, concrete added with 10% FCC and 20% MK were 6% and 13% higher than the control (Torres et al., 2014). These results show that the mechanical performance of the FCC is apparently comparable to the one of MK, as other studies have indicated (Paya et al., 2003). It is worth noting that 1 day of curing, the compressive strength of concrete with 20% FCC was higher by 28% than that reported by MK 20%, indicating a greater reactivity at early ages, which is consistent with reports from other researchers (Anthiohos et al., 2006; Soriano, 2008;).

Water Absorption and Porosity

The porosity and absorption test is quite helpful for the evaluation of the open porosity of concrete (pore network that allows the circulation of the fluids), which is one of the main factors that modify the resistance and durability of concrete. The results of water absorption by total immersion obtained from the different studied mixes and evaluated by ASTM C642, are presented in Figure 1.

In general, all the samples have less than 5 % absorption, which decreases along different curing ages (Figure 1a), as can be expected. A greater decreasing trend is noticed in the control sample and the one with FCC added at a 20%. All samples of concrete with 180 days of curing,

except the ones with 30% of FCC, have less than 1% absorption; similar results have been reported by Mejía de Gutiérrez *et al.* (2009). It tends to be a smaller increase in the absorption of water as the percentage of FCC in the mix increases of 10% at 30%, at all curing times. The results vary between 3% and 3,9%, at 28 days of curing. The same behavior in total absorption has been reported for blended concrete with MK added between 0 and 20%, with values between 4,2 and 5,4%, respectively (Khatib & Clay, 2004).



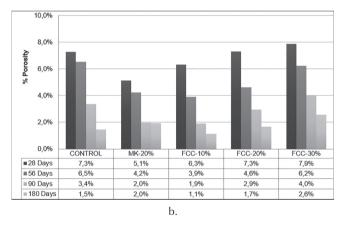


Figure 1. Absorption and Porosity of the concrete mixes studied. a. Absorption, b. Porosity. Source: Authors

A good behavior is presented in samples that have an addition of FCC-10%, similar to the ones reported by Pacewska *et al.* (2002b), even showing lower values at 180 days, than the control samples and the MK-added samples. Reduced absorption and porosity for different samples in all test ages could be attributed to the outcome of additions on the filling effect and the pozzolanic action (thus modifying the concrete microstructure) (Detwiler & Mehta, 1989), which improves hydration of cement and pozzolanic reactions. This creates a denser microstructure with less pore capillary volume, thereby reducing the permeability. These results are similar to the reports about compressive strength, where the best performance (in the case of FCC) was the one of concretes with 10% of addition.

On the other hand, the percentage of porosity has a significant influence over the mechanical properties and the durability of concrete. According to Neville & Brooks (1998) concrete's porosity can be modeled as a function that depends on different variables, like: water/binder relation, amount of cement, its hydration grade, the volume of trapped air, the amounts of fine and coarse aggregate; as well as their respective specific gravities.

Figure 1b presents the results of porosity for the different mixtures studied. As shown, the porosity percentage decreases with curing time. This is because while the hydration process happens, the pores size is reduced to 100 nm or less, thus they will lose their connections, therefore permeability decreases (Solis & Moreno, 2006).

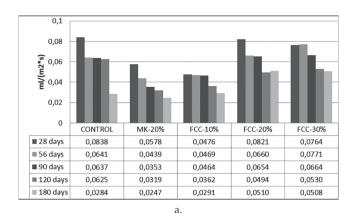
The 10% FCC-added, showed the best behavior since the second stage of the test, followed by the 20% MKadded sample. When comparing the porosity percentages obtained in the various concrete mixtures under the judgment of the inspection manual named "Manual de Inspección, Evaluación y Diagnóstico de Corrosión en Estructuras de concreto Armado" (CYTED, 1997), it is observed that, according to the classification in all the stages of the test, the analyzed samples presented the common characteristic of a compact and high-profile concrete, as it showed an absorption below 5% and a porosity below 10%.

Initial Superficial Absorption (ISAT)

Figure 2 (a & b) shows the data of the readings taken at 10 and 30 minutes according to BS1881-208, which allows the study of the initial surface absorption of concrete. It is evident the decrease of the initial surface absorption rate, in the different stages of curing, for all the studied mixtures. It can be observed, that the 10%-FCC mixture, shows lower permeability levels at 28 days, than the one of 20%-MK and the control simple. 180 days after, the results can be compared. In general, the samples added with MK and FCC-10% present the best behavior. These additions have a high alumina content, which modifies the structure of the CSH gel, decreasing the permeability (Richardson, 1999).

Capillary Absorption

The capillary absorption is the relation between the mass of water by area unit that can absorb it in the capillary spaces, when the concrete is in contact with liquid water. It represents the effective porosity. This contact with water, also allows the entrance to the aggressive agents than can be found in the environment. With the data obtained of the change of weight of the sample (kg), the time (s) and the exposed area (m2), the capillary absorption coefficient (K) can be found; which is written in Kg/m2. \sqrt{s} units. In Figure 3, the graph corresponding to the samples studied is shown.



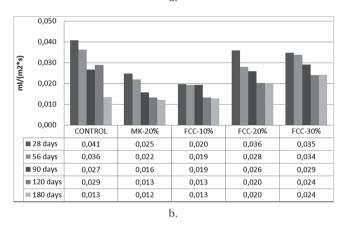


Figure 2. Initial superficial absorption. a. 10 minutes, b. 30 minutes. Source: Authors

It is important to notice the decrease in the capillary absorption coefficient, for all the ages of curing; it is observed a lower coefficient for the samples with additions of MK and FCC, in comparison to the control sample. It is noted the best behavior of the 10%-FCC, because after 180 days of curing, presented 50% less superficial absorption in comparison with the control sample.

The lowest absorption coefficient of the MK and 10%-FCC samples can be attributed to the higher density obtained in the material of high fineness that contains these additions. This allows the obstruction of the capillary pores. Also, the high reactivity in the additions, caused by the pozzolan activity, contributes to the refinement of the capillary pores of concrete (Dhir & Jones, 2002).

The concrete samples which had FCC additions, of 20 and 30% as replacement of cement, after 28 days presented the highest capillary absorption coefficients, but it started decreasing, as the time of curing increased, thus finding at 180 days, lower values compared to the control sample. As the previous test, it is highlighted the lowest absorption coefficient, reported by 10%-FCC and 20%-MK. These results suggest that the presence of FCC causes changes in the pore network of concrete, and this refinement and/or blocking of them contribute to the reduction of the capillary porosity of the material, similar to what was reported in the presence of MK (Khatib & Clay, 2004).

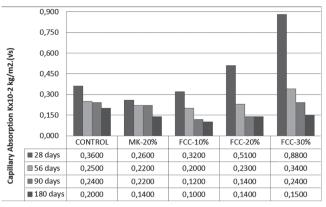


Figure 3. Capillary absorption coefficient, for the studied samples. Source: Authors

As referring to permeability, Richardson (1999) suggests that the presence of alumina in the addition modifies the structure of the CSH gel, forming a sheet's structure which is more efficient for the filling of spaces, preventing the intercapillary connections that could connect pores. In comparison to the average Portland Cement pastes, which C-S-H gel structure forms needles, generating capillary nets that connect the pore system. This factor could explain the lower permeability that shows the pastes that contain MK and FCC. This analysis is consistent with the ones of other authors (Pacewska *et al.*, 2000).

Relationship between absorption and compressive strength

The relationship between the total and capillary absorption and the strength is shown in Figure 4.

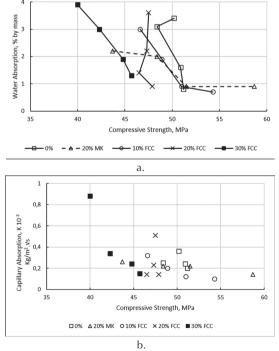


Figure 4. Relationship between a. absorption by total immersion b. capillary absorption, and strength for concrete mixes. **Source:** Authors

It is observed that an increase of compressive strength is related with a decrease in the capillary absorption coefficient K. This same trend is observed for total absorption, however, it is not so clear. In both cases, it is noteworthy the concrete containing 20% MK, followed by FCC 10%. Although the highest percentage of absorption and capillary absorption coefficient are related to the mixture of least resistance (30% FCC at 28 days curing), it is worth noting that these values change significantly with curing time (180 days), reaching lower ranks, similar to those of the mixtures of higher compressive strength.

Conclusions

- The chemical and mineralogical composition of FCC are very similar to MK, thereby, the behavior of concrete added with these materials was comparable. The results of the test make evident a similar behavior of MK-20% and FCC-10% as an optimal replacement of cement, which results are comparable than the ones obtained with the control sample.
- The results presented show that the pozzolan evaluated, in partial replacement of cement is a good alternative to produce concrete with a good durability, considering water absorption was less than 5% and the porosity percentage less than 10%.
- In the study, the use of industrial residue demonstrates that the FCC could have a potential use as a partial replacement to Portland cement. These results may have a positive impact from an environmental point of view.

Acknowledgements

The authors are grateful towards the Universidad Nacional de Colombia, the Escuela Colombiana de Ingeniería and the Universidad del Valle, for the support given during the development of this research.

References

- Agamez, Y., Oviedo, L. A., Navarro, U., Centeno, M. a. & Odriozola, J. A. (2006). *Análisis de la Microporosidad de Catalizadores de FCC*. Revista de la Academia Colombiana de Ciencias Exactas, Físicas y Naturales, 30(115), 271-278.
- Aguirre, A.M., Mejía de Gutiérrez, R. (2013). Durability of reinforced concrete exposed to aggressive conditions. Materiales de Construcción, 63(309), 7-38. DOI: 10.3989/mc.2013.00313
- Asbridge, A.H., Chadbourn, G.A. & Page, C.L. (2001). *Effects* of Metakaolin and the Interfacial Zone on the Diffusion on chloride ions through Cement Mortars. Cement and Concrete Research, 31(11), 1567-1572. DOI: 10.1016/S0008-8846(01)00598-1.

- Antiohos, S. K., Chouliara, E., & Tsimas, S. (2006). Reuse of Spent Catalyst from Oil-Cracking Refineries as Supplementary Cementing Material. China Particuology, 4(2), 73-76. DOI: 10.1016/S1672-2515(07)60238-3.
- Badogiannis, E.G., Sfika,s I.P., Voukia, D.V., Trezos, K.G., & Tsivilis, S.G. (2015). *Durability of metakaolin Self-Compacting concrete*. Construction and Building Materials, 82, 133-141. http://dx.doi.org/10.1016/j. conbuildmat.2015.02.23.
- Borosnyói, A. (2016) Long term durability performance and mechanical properties of high performance concretes with combined use of supplementary cementing materials. Construction and Building Materials, 112, 307-324. http:// dx.doi.org/10.1016/j.conbuildmat.2016.02.224.
- Borrachero, M., Monzó, J., Payá, J., Peris-Mora, E., Velázquez, S., & Soriano, L. (2002). *El Catalizador Gastado de Craqueo Catalítico Adicionado al Cemento Pórtland: Las Primeras 48 Horas de Curado y la Evolución de la Resistencia Mecánica*. Paper presented at the VIII Congreso Nacional de Propiedades Mecánicas de Sólidos, Gandia.
- Caldarone, A., Gruber, A., & Burg, G. (1994). High-Reactivity Metakaolin: *A New Generation Mineral Mixture*. Concrete International: Design and Construction, 37-41.
- Delagrave, A. (1996). Influence of chloride ions and pH level on the durability of high performance cement pastes (part II). Cement and Concrete Research, 26, 749-760 DOI:10.1016/S0008-8846(96)85012-5.
- Detwiler, R. & P. Mehta. (1989). *Chemical and physical effects of silica fume on the mechanical behavior of concrete*. ACI Materials Journal, 86, 609-614.
- Dhir, R. & Jones, M. R. (2002). Use of the unfamiliar cement to ENV 197-1 in concrete, M.R.J. Ravindra Dhir, Editor. London.
- Fernández, A. & A. Palomo. (2009). Propiedades y aplicaciones de los cementos alcalinos. Revista Ingeniería de Construcción, 24(3), 213-232. http://dx.doi.org/10.4067/ S0718-50732009000300001
- Jung-Hsiu, W., Wan-Lung, W., & Kung-Chung, H. (2003). *The Effect of Waste Oil-Cracking Catalyst on the Compressive Strength of Cement Pastes and Mortars*. Cement and Concrete Research, 33(2), 245-256. DOI:10.1016/S0008-8846(02)01006-2.
- Kakali, G., Perraki, T., Tsivilis, S. & Badogiannis, E. (2001). *Thermal treatment of kaolin: the effect of mineralogy on the pozzolanic activity*. Applied Clay Science, 20(1-2), 73-80. DOI:10.1016/S0169-1317(01)00040-0.
- Khatib, J.M. & Clay, R.M. (2004). *Absorption characteristics of metakaolin concrete*. Cement and concrete Research, 34(1), 19-29. DOI:10.1016/S0008-8846(03)00188-1.
- Mehta, K. & P. Monteiro. (1998). *Concreto: Estructura, Propiedades y Materiales*. Instituto Mexicano del Cemento y del Concreto A.C., México, D.F.
- Mehta, K. & Monteiro, P. (2006). *Concrete, Microstructure, Properties, and Materials*. McGraw-Hill, United States.
- Mejía de Gutiérrez, R., Torres J. & Guerrero, C. (2004). *Análisis del Proceso Térmico de producción de una puzolana*. Materiales de Construcción, 54 (274), 65-72. DOI: 10.3989/mc.2004.v54.i274.233.

- Mejia de Gutiérrez, R., Rodríguez, C., Rodríguez, E., Torres, J. & Delvasto, S. (2009). Concreto adicionado con metacaolín: Comportamiento a carbonatación y cloruros. Revista Facultad de Ingeniería Universidad de Antioquia, (48), 55-64.
- Neville, A. & Brooks, J. (1998). *Tecnología del Concreto* (1 ed.). México, D.F.: Editorial Trillas.
- Rincón, O., Carruyo A., Andrade, C., Helene P. & Díaz, I. (1997). Manual de Inspección, Evaluación y Diagnóstico de Corrosión en Estructuras de Hormigón Armado. CYTED.
- Pacewska B., Wilinska I. & Bukowska, M. (2000). *Hydration* of cement slurry in the presence of spent cracking catalyst. Journal of Thermal Analysis and Calorimetry, 60, 71-78. DOI: 10.1023/A:1010120518062
- Pacewska, B., Wilinska, I., M Bukowska, M., & Nocun-Wczelik, W. (2002a). Effect of Waste Aluminosilicate Material on Cement Hydration and Properties of Cement Mortar. Cement and Concrete Research, 32(11), 1823-1830. DOI:10.1016/S0008-8846(02)00873-6.
- Pacewska, B., Bukowska, M, Wilinska, I., & Swatb, M. (2002b). Modification of Properties of Concrete by a New Pozzolan a Waste Catalyst from the Catalytic Process in a Fluidized Bed. Cement and Concrete Research, 32(1), 145-152 DOI:10.1016/S0008-8846(01)00646-9.
- Payá, J., J, M., & Borrachero, M. (1999). Fluid catalytic cracking catalyst residue (FC3R) an excellent mineral by-product for improving early strength development of cements mixtures. Cement and Concrete Research, 29, 1773-1779. DOI:10.1016/S0008-8846(99)00164-7.
- Payá, J., Monzo, J., & Borrachero, M. (2001a). Physical, Chemical and Mechanical Properties of Fluid Catalytic Cracking Catalyst Residue (FC3R) Blended Cements. Cement and Concrete Research, 31(2), 57-61. DOI: 10.1016/S0008-8846(00)00432-4
- Payá, J., Monzó, J., Borrachero, M., & Velázquez, S. (2003). Evaluation of the Pozzolanic Activity of Fluid Catalytic Cracking Catalyst Residue (FC3R), Thermogravimetric Analysis Studies on FC3R Portland Cement Pastes. Cement and Concrete Research, 33(4), 603-609. DOI:10.1016/S0008-8846(02)01026-8.
- Payá, J., Monzo, J. & Borrachero, M. (2001b). Fluid Catalytic Cracking Residue (FC3R) as a New Pozzolanic Material: Thermal Analysis Monitoring of FC3R/Portland Cement Reactions, Seventh CANMET/ACI. International Conference on Fly Ash, Silica Fume Slag and Natural Pozzolans in Concrete.
- Pinto, C.A, Büchler, P.M. & Dweck, J. (2007). *Pozzolanic Properties of a Residual FCC Catalyst during the Early Stages of Cement Hydration Evaluation by thermal analysis*. Journal of Thermal Analysis and Calorimetry, 87(3), 715-720. DOI:10.1007/s10973-006-7772-2

- Razak, H.A. & Wong, H.S. (2005). Strength estimation model for high-strength concrete incorporating metakaolin and silica fume. Cement and Concrete Research, 35(4), 688-695. DOI:10.1016/j.cemconres.2004.05.040.
- Richardson, I.G. (1999). The natura of CSH in hardened cements. cement and Concrete Research, 29, 1131-1147. DOI:10.1016/S0008-8846(99)00168-4.
- Soriano, M.L. (2008). Nuevas Aportaciones en el Desarrollo de Materiales Cementantes con Residuo de Catalizador de Craqueo Catalítico (FCC). Universidad Politécnica de Valencia.
- Solis, R., & Moreno, E. (2006). *Análisis de la porosidad del concreto con agregado calizo*. Revista Facultad de Ingeniería, 21(3), 57-68.
- Talero, R. (1986). Contribución al estudio analítico y físicoquímico del sistema: cementos puzolánicos-yeso-agua, in Ftad de C. Químicas., Universidad Complutense de Madrid: Madrid.
- Taylor, H.F.W. (1967). Enciclopedia de la Química Industrial: La Química de los Cementos. Ediciones URMO ed. Escuela de Ingenieros Industriales de Bilbao, Universidad de Deusto. 1967, Bilbao, España.
- Torres, J., Mejía de Gutiérrez, R. & Puertas, F. (2007). *Effect* of Kaolin treatment temperature on mortar chloride permeability. Materiales de Construcción, 57(285), 61-69. DOI:10.3989/mc.2007.v57.i285.39
- Torres, J., Trochez, J., & Mejía de Gutiérrez, R. (2012a). *Reutilización de un residuo de la industria petroquímica como adición al cemento Portland*. Revista Ingeniería y Ciencia, 8(15), 141-156.
- Torres, J., MejÍa de Gutiérrez, R., Izquierdo, S., & Trochez, J. (2012b). Estudio comparativo de pastas de cemento adicionadas con catalizador de craqueo catalítico usado (FCC) y metacaolín (MK). Ciencia e Ingeniería Neogranadina, 22(1), 7-17. DOI: http://dx.doi.org/10.18359/rcin.246
- Torres, N., Izquierdo, S., Torres, J., & Mejía de Gutiérrez, R. (2014). Resistance to chloride ion penetration and carbonation of blended concrete with a residue of the petrochemical industry. Revista Ingeniería e Investigación, 34(1), 11-16. http://www.revistas.unal.edu.co/index.php/ ingeinv/rt/printerFriendly/38730/44984.
- Trafraoui, A., Escadeillas, G. & Vidal, T. (2016). Durability of the Ultra High Performances concrete containing metakaolin. Construction and Building Materials, 112, 980-987. http:// dx.doi.org/10.1016/j.conbuildmat.2016.02.169.
- Trochez, J., Torres, J. & Mejía de Gutiérrez, R. (2010). Estudio de la hidratación de pastas de cemento adicionadas con catalizador de craqueo catalitico usado (FCC) de una refinería colombiana. Revista Facultad de Ingeniería Universidad de Antioquia, 55, 26-34. http://jaibana.udea. edu.co/grupos/revista/revistas/nro055/Articulo%203.pdf