Botanical biopesticides: research and development trends, a focus on the Annonaceae family

Biopesticidas de origen botánico: Tendencias en investigación y desarrollo, un enfoque en la familia Annonaceae



ABSTRACT

This document analyzed research and development trends related to chemical, biological and economical biopesticides based on plant extracts, with emphasis on the Annonaceae family. A systematic review of the literature between 1947 and 2018 was done with an advance search equation in a specialized data base. This paper contains the development of plant bio pesticides, their modes of action, the more prominent families according to their bioactivity and the secondary metabolites that exert control over pests that are significant in agriculture and public health. The dynamics of publications, at the national and international levels, were identified, along with the countries that lead research, patents assigned in the last 20 years, market trends and bio pesticide regulation. The reviewed research is relevant to bioprospecting plant extracts with potential insecticidal activity and to the subsequent development of biocides using botanical extracts; the Annonaceae family is promising.

Additional key words: biological control agents; chemical products; metabolites; patents; bioprospecting.

² Corresponding author. aigiraldo@utp.edu.co



¹ Universidad Tecnológica de Pereira, Facultad de Tecnología, Escuela de Química, Grupo de Investigación de Oleoquímica, Pereira (Colombia). ORCID Giraldo-Rivera, A.I.: 0000-0002-4733-5460; ORCID Guerrero-Álvarez, G.E.: 0000-0002-0529-5835



RESUMEN

El siguiente documento tuvo como objetivo analizar las tendencias de investigación y desarrollo sobre la importancia biológica, química y económica de los biopesticidas a partir de extractos vegetales y de modo particular un enfoque de la familia Annonacea. Se llevó a cabo una revisión sistemática de literatura entre 1947 y 2018 empleando ecuaciones de búsqueda en bases de datos especializadas. Se describe el desarrollo de los biopesticidas de origen vegetal, sus modos de acción, las familias más destacadas por su bioactividad y los metabolitos secundarios que ejercen un control sobre las plagas de importancia agrícola y en salud pública. Según la búsqueda, se identificaron las dinámicas de las publicaciones a nivel nacional e internacional, los países que lideran la investigación, las patentes asignadas en los últimos 20 años, la tendencia del mercado y su reglamentación. Con este proceso de búsqueda y análisis de datos se pudo establecer la pertinencia de la investigación sobre la bioprospección de extractos de plantas con potencial actividad insecticida y posterior desarrollo de biocidas usando extractos de origen botánico resaltando la familia Anonnacea como una de las más promisorias.

Palabras clave adicionales: agentes de control biológico; productos químicos; metabolitos; patents; bioprospección.

Received for publication: 22-05-2019 Accepted for publication: 29-11-2019

RENAISSANCE: USE OF PRODUCTS OF NATURAL ORIGIN

The use of pesticides with a botanical origin goes back at least two millennia in China, Greece, Egypt, and India. For North America and Europe, the use of these pesticides began one hundred and fifty years before the appearance of synthetic pesticides (organophosphates, organochlorines, pyrethroids and carbamates). Worldwide, the use of natural insecticides has increased because of regulatory actions that control the indiscriminate use of synthetic pesticides that have harmful effects and negative impacts on air, soil and water (Isman, 2006; Benelli *et al.*, 2015; Sänchez *et al.*, 2019).

In the last twenty-five years, the tendency for healthy and sustainable agriculture in developed countries has increased the need to find products capable of controlling the pests that affect agriculture (Ehlers, 2011). Global production of biopesticides (3,000 t year¹) is increasing at an accelerated rate. The participation of biopesticides is 2.5% in the total pesticide market. The global trends for the Biocontrol markets show that the percentage of biopesticides has continuously increased since 1997, and this increase is expected to maintain a rate of change of 10% per year (Gupta and Dikshit, 2010).

The use of botanical insecticides is emerging as an important tool for protecting agricultural products and the environment. For this reason, the development of this subject is an interesting topic.

New trend: Biopesticides

Biological pesticides are derived from natural raw materials such as plants, animals, bacteria and minerals. They are used to attack a specific pest, offering an eco-friendly and effective solution for pest control and representing little or no danger to the environment or humans (Gupta and Dikshit, 2010; Pavela, 2014a).

Some benefits offered by biopesticides that make them preferable to conventional synthetic pesticides are: (i) they have a specific mode of action, (ii) they are biodegradable in nature, and (iii) they generate little waste (Pavela, 2014b).

Biopesticides include a lot of potential products that can be classified into three main types, such as: microbial pesticides and other entomopathogens, incorporated plant protectors (PIP) and biochemical pesticides (Sarwar, 2015). Botanical pesticides are classified in the latter and are an important group of natural crop protectors are often slow acting, and incorporate mixtures of biologically active compounds; no resistance develops in pathogens or pests In their basic form, botanical pesticides can be raw preparations of plants, such as powders from flowers, roots, seeds, leaves, stems, and essential oils. The formulas



are commonly concentrated or liquid extracts (Isman, 2006; Pavela, 2016).

Botanical pesticides

Natural plant products have gained a lot of importance in recent years with researchers as natural sources of new insecticides (Pavela, 2016). It is estimated that more than 6,500 species of plants have been examined for anti-insect properties. Of these, more than 2,500 species belonging to 235 families have shown a bio pesticide activity (Celis *et al.*, 2008; Walia *et al.*, 2012). Table 1 shows families with plants that have different chemical groups for insect control (Tab. 1) (Castillo *et al.*, 2010).

Annonaceae is a family of plants widely distributed in tropical and subtropical regions and includes approximately 2,400 species and 108 genera (Castillo *et al.*, 2010). The Annonaceae family contains four economically important genera for fruit growing: Annona, Rollinia, Uvaria and Asimina. In recent decades, chemical studies on the Annonaceae family have intensified because of the discovery of molecules with broad potential in agriculture and medicine (González *et al.*, 2014).

Mechanisms and importance of botanical pesticides

The insecticidal activity of plants is attributed to the presence of secondary metabolites (Castillo *et al.*, 2010). These compounds can have diverse mechanisms of action (Celis *et al.*, 2008; El-Wakeil, 2013; Miresmailli and Isman, 2014); besides insecticide activity, they have an insect static effect, meaning they can act as inhibitors (Eriksson *et al.*, 2008), dissuasive of the oviposition (Dimetry, 2012), repellents (Peterson and Coats, 2001), anti-alimentary (Isman, 2006) and as growth regulators (Celis *et al.*, 2008; Dimetry, 2012).

Some of the most successful natural products with application at the field level are obtained from neem (*A. indica*) (Benelli, 2015), essential oils, capsaicin oil (*Capsicum annuum* L.) (El-Wakeil, 2013) and preparations of *Ryania speciosa* Vahl (Murillo and Salazar, 2011).

Analysis of trends in scientific publications on botanical biopesticides

The analysis of scientific publications on botanical biopesticides was carried out according to the Scopus database. A comparative search was carried out with Web of Science, where a lesser registry of publications was obtained. According to the search parameters, the following search equation was used in Scopus: TITLE-ABS-KEY: (("botanic*pesticide*") OR("biocides*organic*")OR("biocides*natural*") OR("plaguicide*botanic*")OR(biopesticides*) OR("insecticidal*activity*")OR(antifeed*) OR(deterr*)OR(repell*)OR(acaricidal*) OR(biocida*)OR("botanic*insecticide*") OR("plant*extract*"))AND((annonaceas*) OR(annona*)OR(Annonaceae*)OR(Rutaceae*) OR(Lamiaceae^{*})OR(Meliaceae^{*})OR(Asteraceae^{*}) OR(Solanaceae*)OR(Asteraceae*)OR(Malvaceae*) OR(labiate*)OR("essential*oil*")).

Family	Plants	Active molecules	Activity type
Annonaceae	Annona muricata L. Annona squamosa L. Annona cherimola Miller	Acetogenins, alkaloids, isoquinoline	Synergistic, insecticide, fungicide, citotoxic, antiparasitic
Liliaceae	Allium sativum L. Allium fistulosum L.	Disulfide, thiosulfinate, thiosulfonate	Insecticide, acaricide, nematicide, herbicide, fungicide, bactericide
Solanaceae	Nicotiana tabacum L. Capsicum frutescens L.	Alkaloids (atropine, nicotine, solanine)	Toxic, deterrent, non-persistent contact insecticide
Meliaceae	Azadirachta indica A.Juss. Melia azedarach L.	Limonoids terpenoids	Insecticide
Piperaceae	Piper nigrum L.	Lignans	Synergistic, insecticide

Source: modified from Tello et al. (2010).

The number of publications on the topic on botanical biopesticides has an exponential trend; the first publication was found in 1947 (Fig. 1), entitled: "Annona species as insecticides", which observed that seed and root extracts of *A. reticulata* and *A. squamosa* showed insecticidal activity when in contact with *Aphis fabae* Scopoli, *Macrosiphoniella sanborni* Takahashi and *Macrosiphum solanifolii* Ashm., and repellent activity against larvae of *Plutella maculipennis* Muller-Rutz (Harper *et al.*, 1947). The Annonaceae family has been an important source of compounds with bio pesticidal activity since the 40s.

Until 1990, the dynamics of publications was from 1 to 7 articles per year. This topic has gained momentum since 2001, with more than 100 publications on average per year. For the years 2015 and 2016, a total of 559 and 560 publications were reached, respectively, resulting in the period of greatest production for biopesticides to date.

In general, the proportion of articles focusing on botanical insecticides has increased from 0.94% in 1989 to 8.81% in 2000, and increased to 40.12% in 2010, approximately 5 times greater. However, the last 8 years have seen the highest scientific production, representing 59.81% of the total information. This indicates that the dynamics of publications is in the growth phase and that, currently, this topic is of great interest worldwide.

In the scientometric analysis, it was found that the areas of knowledge with the greatest number of publications are: Pharmacology, Toxicology and Pharmaceutics (25.4%), Biochemistry, Genetics and Molecular Biology (17%), Medicine (16.2%) and Agriculture and Biological Sciences (16%). The largest number of publications has been made in the Journal of Ethnopharmacology. It is reported that most of the botanical biopesticides that are evaluated are extracts of leaves, seeds, roots, and essential oils. The most reported species with insecticidal activity is *A. indica* also known as neem tree. Azadirachtin (Fig. 2), which is a limonoid, has been reported as the main secondary metabolite in its seeds (Isman, 1997; Isman and Grieneisen, 2014; Celestino *et al.*, 2016; Costa *et al.*, 2016).

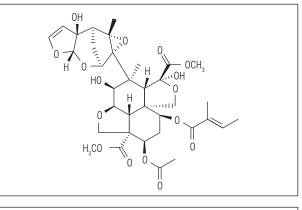
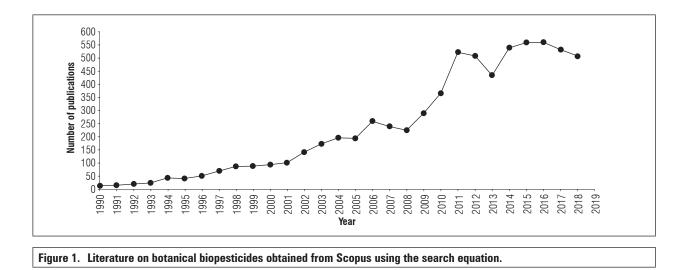


Figure 2. The structure of the azadirachtin active ingredient in botanical insecticides.

Since pest control was one of the more interesting objectives in this review, many publications related to pests of greater economic importance at the agricultural level as well as those related to public health problems were highlighted (Mann and Kaufman, 2012).





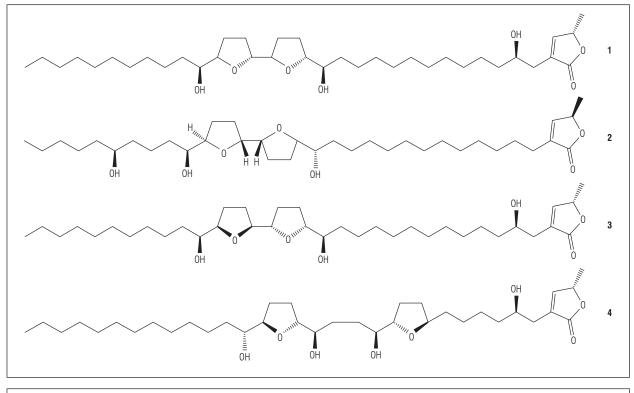


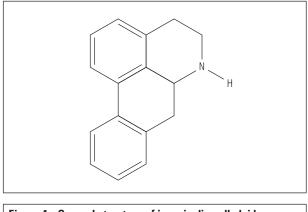
Figure 3. Structures of the acetogenins report (1) Bullatacin, (2) Annonin (3), Rolliniastatin, (4) Gigantecin.

In the first case, publications on controlling insects of the Lepidoptera order were found, especially studies on Spodoptera littoralis Boisduval (cotton leaf worm) and Spodoptera frugiperda Smith (corn fall armyworm). From the coleoptera order, studies were found on Tribolium castaneum Herbst, which highly affects stored products such as wheat, barley, rice, flours and bran, Sitophilus zeamais Motschulsky (corn weevil) and Callosobruchus maculatus Fabricius (bean weevil) (Ondarza, 2017). For studies on pests associated with public health problems, studies on insects of the order Diptera, Aedes aegypti Linnaeus (yellow fever mosquito), Anopheles stephensi Liston (malaria vector) and Culex quinquefasciatus Say (vector of filariasis) are of great interest (Benelli, 2015; Grzybowski et al., 2012).

With respect to anonaceous, the dynamics of publications increased in recent years by 12.01% in terms of articles. The greatest number of articles was in the period 2011-2012. Since 2004, an average of 60 publications per year has been maintained. The articles on this family showed that they are related to obtaining extracts from leaves and seeds and evaluating insecticidal activity *in vitro*. The most studied species included *A. muricata* and *A. squamosa*. Many publications were focused on pest control, such as *A. aegypti* and *C. quinquefasciatus,* which are of great importance for human health (Benelli, 2015).

Several Annonaceas studies were related to the isolation and characterization of compounds associated with bioactivity. Acetogenins are the main active compounds and are found mainly in the seed. These compounds contain cytotoxic, antitumor, and insecticidal activities, among others. Within this group of compounds, studies on gigantecin, bullatacin, rolliniastatin, and anonin (Fig. 3) stood out because of their great bioactivity (Rojas and Uribe, 2009; Gupta *et al.*, 2011; Alara *et al.*, 2012; González *et al.*, 2014; Kedari and Khan, 2014; Ansante *et al.*, 2015; Ma *et al.*, 2017).

They are also reported as active compounds of annonaceous, isoquinolic alkaloids, and phenolic compounds and, to a lesser extent, cycle peptides, vitamins, carotenoids, amides, carbohydrates, glycosides and volatile compounds (González, 2005; Cortes *et al.*, 2014; Moghadamtousi *et al.*, 2015; Ma *et al.*, 2017; Coria *et al.*, 2018). According to the studies, Annonaceae leaves are enriched with different types of isoquinoline alkaloids (Fig. 4), which are attributed similar effects as antidepressants; in some cases, neurotoxic effects are reported. The other compounds are distributed in different parts of the plant.





Although acetogenins and alkaloids are characterized as the main metabolites with insecticidal activity, the contribution of other types of metabolites such as peptide cycles has recently been considered. The case of Annomuricatin A, B and C isolated from *A. muricata* is particularly reported (Coria *et al.*, 2018). There are also articles that demonstrate the toxicity of fatty acids, which is attributed to their amphibolic properties throught different mechanisms such as penetration, inhalation and contact (Moghadamtousi *et al.*, 2015).

The content of metabolites varies for each species of Annonaceae (Coria *et al.*, 2018; Ma *et al.*, 2017), which is why some species have greater insecticidal activity with respect to others. But the bioactivity of extracts can be more promising for product development than the use of isolated compounds as active ingredients.

In addition, the following research is notable: Insecticidal activity of extracts of raw seeds of different plants against Lepidoptera larvae, where A. muricata and A. squamosa extracts were the most lethal (Leatemia and Isman, 2004a). According to several studies, acetogenins are the more important metabolites from this family, which present different biological activities (Ahammadsahib et al., 1993; Alali et al., 1999; Colom et al., 2007; Bajin ba Ndob et al., 2009; Moghadamtousi et al., 2015). The evaluation of extracts from different plant parts for the control of various pests (Leatemia and Isman, 2004a, 2004b; Odalo et al., 2005; Coelho et al., 2007; Deomena et al., 2007; Broglio-Micheletti et al., 2009; De Cássia et al., 2010; Barbalho et al., 2012; Roopan et al., 2012; Ribeiro et al., 2014) has established that botanical insecticides based on Annonaceae extracts can be very suitable for the integral management of pests.

Dynamics of publications by country: domination of India

According to the results (Fig. 5), there was a clear trend, where India dominated as the country with the highest number of publications, representing 19.88%, followed by Brazil (10.2%) and China (7.24%). In a more detailed analysis, the increase in publication for these countries started in 2011; for India, there was an average of 173 publications per year. In Brazil, the figures were approximately 88 per year and in China 63 per year.

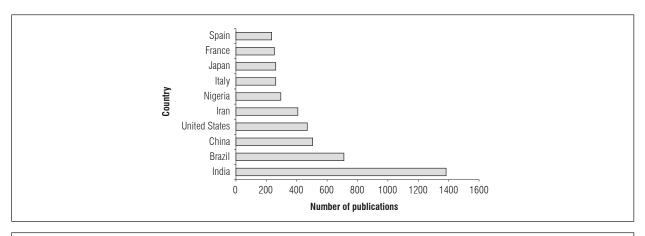


Figure 5. Institutions or affiliations that research biopesticides by country, obtained from Scopus using the equation of search.



On the other hand, the analysis indicated that research in the Americas is based, for the most part, on the development presented by Brazil, the United States and Mexico. However, to a minor extent, there are emerging countries on the subject such as Canada, Colombia and Argentina.

At the national level, Colombia represents 1.02% with 71 publications; it is an emerging country in this area. The dynamic for the analysis of scientific publications on botanical biopesticides from 1992 to 1997 showed little scientific production was developed (Fig. 6). 2018 was the year with the most publications.

Notable there were publications on the families Asteraceae, Piperacea, Solanaceae and Annonaceae. Approximately 40% of the articles evaluated the essential oil of the plants and included chemical characterization by Gas Chromatography coupled to Mass Spectrometry (GC-MS). The studies focused on repellent activity. The other 40% of the articles referred to the use of extracts obtained mainly from seeds and leaves. The focus was on the evaluation of insecticidal activity *in vitro, without* including chemical characterization in most cases. The remaining percentages were related to the isolation of different metabolites in order to potentiate the activity.

The more reported pests included the genera Diptera, Lepidoptera and Coleoptera. The more studied species correspond to: *A. aegypti* (yellow fever mosquito), *T. castaneum* (red flour weevil), *Drosophila melanogaster* Meigen (fruit fly), and *Spodoptera frugiperda* (fall armyworm in maize) (Nerio *et al.*, 2010; Ratnadass *et al.*, 2012).

15 articles related to research of the Annonaceae family were found in the bibliographic search, and 3 of these were reviews. Among the publications, "Activity insecticidal *in vitro* of the *Annona spraguei* Saff (Annonaceae) in two models' biologics of order Diptero: *D. melanogaster* y *A. aegypti*" was cited (Granados *et al.*, 2001). In the Colombian entomology journal, there were two articles: one of them on the insecticidal effect of *Annona muricata* L. seed extracts and the other on three species of guatteria (Annonaceae) controlling *A. aegypti*, with promising results (Aciole *et al.*, 2011).

Bearing in mind that Colombia is an origin center for Anonaceae (Murillo, 2001) and, according to the bibliographic review at the national level, there are important studies on this family (Giraldo-Rivera and Guerrero-Álvarez, 2018), There is a tendency towards studies on public and agricultural health problems (Muñoz *et al.*, 2013; Ríos *et al.*, 2017); research on this family must continue. Therefore, there is an opportunity to obtain and evaluate extracts with bio pesticide potential for the control of pests of economic importance.

Scientific production vs. Patenting

To obtain an overview of the patent dynamics on the subject, we consulted the Patent Inspiration and The Lens International Databases. A search equation was established according to the code of the international patent classification (IPC Code): search the IPC path: A HUMAN NECESSITIES; A01; A01N; A23); A61K; C05G; A01N65/00; AO1N65/08. The results of the search yielded a total of 1692 patents.

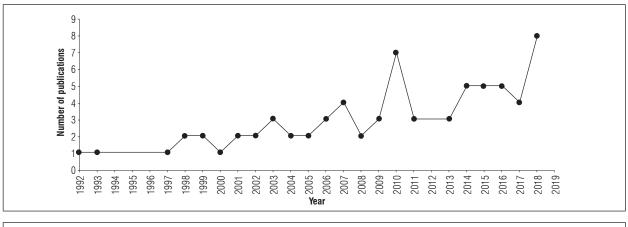


Figure 6. Distribution of the number of publications per year on biopesticides in Colombia.

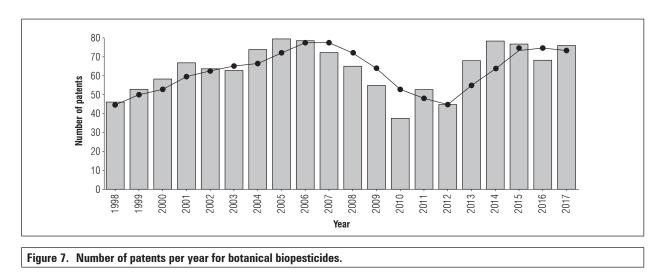
General patents dynamics: Patents related to biopesticides enjoyed interest in the 80s; however, since 1989, there has been an increase in patents related to this topic. The dynamics of patenting is growing, with the last 30 years having the greatest number of granted patents (Fig. 7), representing 90% of the total patents of the analyzed period.

The United States is among the countries that lead botanical bio pesticide patents, with 261 assigned patents, corresponding to 15.4% of the total number of patents. The United Kingdom has 188 patents, and France is in third place with 166 patents, with percentages of participation of 11.1% and 9.81%, respectively. As for Latin American countries, Mexico has 12 patents, Chile has 8 and Colombia has 7 patents.

The following general conclusions were obtained from the analysis of 50 patents: Biocides from the class Magnoliopsida and from the families Lamiaceae, Myrtaceae, Asteraceae and Rutaceae stand out. The biological control of insects and nematodes is the main use for these developments. The main novelty s is seen in the composition; the greatest advantage is the use of mixtures for their synergistic effect. Patenting botanical biocides protects the methods of obtaining the extracts and the composition of the final mixture.

There are few patents related to extracts of Annonaceae, which are related to the isolation of compounds with bioactivity from species such as *A. reticulata*, *A. squamosa* and *A. muricata*. The use of acetogenins, such as squamocin and annonacin as active ingredients of products for the control of different pathological pests was notable. The combination of Annonaceae extracts with other species of the Piperaceae family was also reported as a strategy for the control of *A. aegypti* (Universidade Federal do Paraná, 2015; Yong, 2015).

Table 2. Annonaceae patents.			
Code	Title	Applicant	
US6991818	Compunds iso-squamocin obtained from the seed <i>Annona squamosa</i> and the composition thereof	Council of Scientific and Industrial Research	
CN104663661A	Application of annosquacin B in preparation of pesticide preparations	Univ. Nanjing chinese medicine	
BRPI1105786(A2)	Composições fitopraguicidas sinérgicas a partir da combinação de extra- tos de annonaceae e piperaceae e processos de utilização contra <i>Aedes</i> <i>aegypti</i> e outras pragas	Univ. Edf. Parana	
CN 103651598A	Pesticide containing <i>Annona reticulata</i> L and <i>Derris elliptica</i> extracts, and preparation method and application thereof	Chengdu Newsun Crop Science Co Ltd	
PH12014000351(A1)	Mosquito larvicide from guayabano (Annona muricata)	Nat. Res. Council of the Philippines	





Nowadays, there is a product derived from Annonaceae, which is known as ANOSOM[®] (Agri Life, India) and has the active ingredient squamocin, obtained of *Annona squamosa* L. Studies have indicated that the mode of action of this compound for insecticidal and fungicidal activity is inhibiting mitochondrial Complex III.

A growing market

Regulatory requirements, such as government policies and environment protection laws in different countries, restrict pest control market agents because regulatory requirements in terms of the environment are becoming stricter and more stringent, resulting from an increase in demand for organic agricultural products.

In Europe, Commission Regulation EU 2017/1432, which amends Regulation (EC) No 1107/2009 (European Commission, 2017), authorized the review of pesticides, and their use was agreed to in European countries. During this evaluation, about 70% of the active materials were banned from the Market. The objective was: "to reduce the risks and impacts of the use of pesticides on human health and the environment while promoting the development and introduction of IPM together with alternative techniques, in order to reduce the dependence on the use of chemical pesticides." Meadows-Smith noted that the global tendency towards low environmental impact supplies, called "Low Chem", presented a huge opportunity for the bio pesticide industry.

The market for biopesticides is projected as the fastest growing market because of growing demand from farmers. According to the report posted by Transparency Market Research, the biopesticides global market was valued at US\$ 1.72 billion in 2014. Additionally, driven by the growing concern for sustainability, new regulations and population growth, this industry can reach US\$ 4.17 billion by 2023 and 9 billion dollars by 2050. For the use of bio pesticides, 80% are used to protect crops of high economic value such as fruits and vegetables, largely because they do not leave residues, something very appreciated by consumers (ReportsnReports, 2015).

North America is expected to dominate the global bio pesticide market in terms of demand (Markets and Markets, 2017). In 2015, it represented the largest market share, followed by Asia-Pacific and Europe. Increased awareness of the benefits of biopesticides among growers and the increase in population are causing market growth in this region. Central and South America account for 10% of the global market for bio pesticides, and Brazil represents the largest market in Latin America (72.47%), followed by Argentina.

The Asia Pacific market presents a great opportunity for bio pesticides, driven by the mega-economies of China and India. For its part, China, given its extensive area, has directed efforts for the sustained use of bio pesticide with strategies such as providing subsidies to farmers or planting bases for the use of bio pesticides. In India, according to the Ministry of Agriculture, biopesticides account for just 2.89% of the 100,000 metric tons of the pesticides market but could increase to a rate of 2.3% per year (Markets and Markets, 2016).

The main companies identified in the global bio pesticide market were Bayer Crop Science (Germany), BASF SE (Germany) and Monsanto Company (USA). These large global companies invest in new biopesticides development with different active ingredients and have implemented programs of Integrated Pest Management. The most important players in the market have explored new places, promoting new products, cooperations and acquisitions around the world in order to achieve benefits through combined synergies. Since 2011, the bio pesticide market has experienced an increase in demand, mainly in countries such as Spain, Canada, Brazil, China and India (Markets and Markets, 2017).

In Colombia, the registration and control of chemical pesticides for agricultural use is regulated by Decision 804 (Andean Community, 2015). In Resolution 534 (ICA, 2012), provisions were made for the preparation and registration of chemical products for agricultural use. Resolution 698 (ICA, 2011) dictates the provisions for the Registration and Control of Bioinputs and Vegetable Extracts of Agricultural Use in Colombia.

At a national level and according to the report presented by the Colombian Agricultural Institute (ICA) and the Ministry of Agriculture and Rural Development on Bio-input companies (December 2019), 36 companies are producers and importers, which work in the development of bio-pesticides from plant extracts. The companies that stand out at the national level include Eco flora Agro, ADN verde, Agro Biológicos del Ajo, Orgánicos de Colombia and Green seal company, which develop plant extracts for effective and sustainable crop protection (ICA, 2019).

CONCLUSIONS

This review for botanical biopesticides o established that there is a potential interest in research and in the subsequent development of biocides using extracts of botanical origin, where the Annonaceae family is promising.

Although secondary metabolites with biocidal activity have been identified, it is necessary to delve further into composition studies on the promissory extracts because the examined documents indicate that a chemical characterization of the extracts is lacking.

The evaluation of synergistic mixtures and field tests should be encouraged for new product development for pest control that will affect crops and human health.

The analysis of the market trend of botanical biopesticides indicated that it is growing and that there is great opportunity for Latin America and for Colombia because of its great diversity of plants.

ACKNOWLEDGMENT

This research was supported by project for the development of scientific and technological capacities in biotechnology applied to the health and agro-industry sectors in the Department of Risaralda, Colombia (Code: BPIN 201200010050), which is funded by the CTeI Fund of the General Royalty System for project funding. Ana Isabel Giraldo was supported by the Sistema Universitario del Eje Cafetero (SUEJE) as a young researcher. The authors thank Chemical Science Master Program of the Universidad Tecnológica de Pereira for financial support for the article translation.

Conflict of interest: this manuscript was prepared and reviewed with the participation of all authors, who declare that there exists no conflict of interest that that puts at risk the validity of the presented results.

BIBLIOGRAPHIC REFERENCES

- Aciole, S.D.G., C.F. Piccoli, J.E. Duque L., E.V. Costa, M.A. Navarro-Silva, F.A. Marques, B.H.L.N. Sales Maia, M.L.B. Phinheiro, and M.T. Rebelo. 2011. Insecticidal activity of three species of Guatteria (Annonaceae) against *Aedes aegypti* (Diptera: Culicidae). Rev. Colomb. Entomol. 37(2), 262-268.
- Ahammadsahib, K.I., R.M. Hollingworth, J.P. McGovren, Y.H. Hui, and J.L. McLaughlin. 1993. Mode of action of bullatacin: a potent antitumor and pesticidal Annonaceous acetogenin. Life Sci. 53(14), 1113-1120. Doi: 10.1016/0024-3205(93)90547-G
- Alali, F.Q., X.X. Liu, and J.L. McLaughlin. 1999. Annonaceous acetogenins: recent progress. J. Nat. Prod. 62(3), 504-540. Doi: 10.1021/np980406d
- Alara, R.O., A. Nour, O.A. Olalere, and S. Abdul. 2012. Phytochemical and pharmacological properties of *Annona muricata*: a review. Int. J. Pharm. Pharm. Sci. 4(2), 80-86. Doi: 10.15282/JCEIB-V2-07.29/9/2017/2.2
- Andean Community. 2015. Decisión 804, modifica en todos sus Capítulos, Secciones, Artículos y Anexos la Decisión 436, Norma andina para el registro y control de plaguicidas químicos de uso agrícola. GO 2493. Lima.
- Ansante, T.F., L.D.P. Ribeiro, K.U. Bicalho, J.B. Fernandes, M.F. das Graças Fernandes da Silva, P.C. Vieira, and J.D. Vendramim. 2015. Secondary metabolites from Neotropical Annonaceae: screening, bioguided fractionation, and toxicity to *Spodoptera frugiperda* (J.E. Smith) (Lepidoptera: Noctuidae). Ind. Crops. Prod. 74, 969-976. Doi: 10.1016/j.indcrop.2015.05.058
- Bajin ba Ndob, I., P. Champy, C. Gleye, G. Lewin, and B. Akendengué. 2009. Annonaceous acetogenins: precursors from the seeds of *Annona squamosa*. Phytochem. Lett. 2(2), 72-76. Doi: 10.1016/j.phytol.2008.11.006
- Barbalho, S.M., R. Goulart, F. Vasques Farinazzi-Machado, M. Souza, P. Bueno, E. Guiguer, A. Cressoni, and M. Groppo. 2012. Annona sp: plants with multiple applications as alternative medicine - a review. Curr. Bioact. Compd. 8(3), 277-286. Doi: 10.2174/157340712802762500
- Benelli, G. 2015. Plant-borne ovicides in the fight against mosquito vectors of medical and veterinary importance: a systematic review. Parasitol. Res. 114(9), 3201-3212. Doi: 10.1007/s00436-015-4656-z
- Benelli, G., K. Murugan, C. Panneerselvam, P. Madhiyazhagan, B. Conti, and M. Nicoletti. 2015. Old ingredients for a new recipe? Neem cake, a low-cost botanical by-product in the fight against mosquito-borne diseases. Parasitol. Res. 114(2), 391-397. Doi: 10.1007/ s00436-014-4286-x
- Broglio-Micheletti, S.M.F., E.C.N. Valente, L.A. Souza, N.S. Dias, and A.M.N. Araújo. 2009. Plant extracts in control of *Rhipicephalus* (Boophilus) *microplus* (Canestrini, 1887) (Acari: Ixodidae) in laboratory. Rev. Bras. Parasitol. Vet. 18(4), 44-48. Doi: 10.4322/rbpv.01804008



- Castillo, L., J. Jiménez, and M. Delgado. 2010. Secondary metabolites of the Annonaceae, Solanaceae and Meliaceae families used as biological control of insects. Trop. Subtrop. Agroecosyst. 12, 445-462.
- Celestino, F.N., D. Pratissoli, L.C. Machado, H.J.G. Santos, V.T. Queiroz, and L. Mardgan. 2016. Control of coffee berry borer, *Hypothenemus hampei* (Ferrari) (Coleoptera: Curculionidae: Scolytinae) with botanical insecticides and mineral oils. Acta. Sci. Agron. 38(1), 1-8. Doi: 10.4025/actasciagron.v38i1.27430
- Celis, Á., C. Mendoza, M. Pachón, J. Cardona, W. Delgado, and L.E. Cuca. 2008. Extractos vegetales utilizados como biocontroladores con énfasis en la familia Piperaceae. Una revisión. Agron. Colomb. 26(1), 97-106.
- Coelho, M.B., S. Marangoni, and M.L.R. Macedo. 2007. Insecticidal action of *Annona coriacea* lectin against the flour moth *Anagasta kuehniella* and the rice moth *Corcyra cephalonica* (Lepidoptera: Pyralidae). Comp. Biochem. Physiol C: Toxicol. Pharmacol. 146(3), 406-414. Doi: 10.1016/j.cbpc.2007.05.001
- Colom, O.A., A. Neske, S. Popich, and A. Bardón. 2007. Toxic effects of annonaceous acetogenins from Annona cherimolia (Magnoliales: Annonaceae) on Spodoptera frugiperda (Lepidoptera: Noctuidae). J. Pest. Sci. 80(1), 63-67. Doi: 10.1007/s10340-006-0149-2
- Coria, A.V., E. Montalvo, E. Yahia, and E.N. Obledo. 2018. Annona muricata: A comprehensive review on its traditional medicinal uses, phytochemicals, pharmacological activities, mechanisms of action and toxicity. Arab. J. Chem. 11(5), 662-691. Doi: 10.1016/j. arabjc.2016.01.004
- Cortes, D., L. Moreno, J. Párraga, A. Galán, and N. Cabedo. 2014. Nuevos fármacos inspirados en Annonaceas. Rev. Bras. Frutic. 36(Suppl. 1), 22-31. Doi: 10.1590/ S0100-29452014000500003
- Costa, E.M., S.B. Torres, R.R. Ferreira, F.G. da Silva, and E.L. Araujo. 2016. Extrato aquoso de sementes de Nim no controle de *Liriomyza sativae* (Diptera: Agromyzidae) em meloeiro. Cienc. Agron. 47(2), 401-406. Doi: 10.5935/1806-6690.20160048
- De Cássia, R., I. Shikano, Y. Akhtar, and M. Isman. 2010. Effects of crude seed extracts of Annona atemoya and Annona squamosa L. against the cabbage looper, Trichoplusia ni in the laboratory and greenhouse. J. Crop. Prot. 29(1), 20-24. Doi: 10.1016/j.cropro.2009.09.003
- Deomena, M., D. Navarro, J. de Paula, J. Luna, M. Ferreira de Lima, and A. Santana. 2007. Larvicidal activities against *Aedes aegypti* of some Brazilian medicinal plants. Bioresour. Technol. 98(13), 2549-2556. Doi: 10.1016/j.biortech.2006.09.040
- Dimetry, N.Z. 2012. Prospects of botanical pesticides for the future in integrated pest management programme (IPM) with special reference to neem uses in Egypt. Arch. Phytopathol. Plant. Protec. 45(10), 1138-1161. Doi: 10.1080/03235408.2012.657932

- Ehlers, R.-U. 2011. Regulation of biological control agents and the EU policy support action REBECA. pp. 3-77. In: Ehlers, R.-U. (ed.). Regulation of biological control agents. Springer, Dordrecht, NL. Doi: 10.1007/978-90-481-3664-3
- El-Wakeil, N.E. 2013. Botanical pesticides and their mode of action. Gesunde Pflanzen 65(4), 125-149. Doi: 10.1007/s10343-013-0308-3
- Eriksson, M., L. Hardell, M. Carlberg, and M. kerman. 2008. Pesticide exposure as risk factor for non-Hodgkin lymphoma including histopathological subgroup analysis. Int. J. Cancer. 123(7), 1657-1663. Doi: 10.1002/ ijc.23589
- European Commission. 2017. COMMISSION REGULA-TION (EU) 2017/1432, amending Regulation (EC) No 1107/2009 of the European Parliament and the Council concerning the placing of plant protection products on the market as regards the criteria for the approval of low-risk active substances. OJ L 205/59. Brussels.
- Giraldo-Rivera, A.I. and G.E. Guerrero-Álvarez. 2018. Rollinia mucosa (Jacq.) Baillon (Annonaceae) active metabolites as alternative biocontrol agents against the lace bug Corythucha gossypii (Fabricius): an insect pest. Univ. Sci. 23(1), 21-34. Doi: 10.11144/Javeriana.SC23-1.rmjb
- González, A.R. 2005. La familia Annonaceae en Chiapas y sus metabolitos. Cienc. Tecnol. Frontera 2(3), 41-52.
- González, A., I. De-La-Cruz, M. Castro, J. Orozco, and C. Rildel. 2014. Alkaloids and acetogenins in Annonaceae development: biological considerations. Rev. Bras. Frutic. 36(Suppl. 1), 1-16. Doi: 10.1590/ S0100-29452014000500001
- Granados, H., J. Sáez, N. Saldarriaga, M.E. Moreno, C. Peláez, N. Brun, C. Arbeláez, and D. Cortés. 2001. In vitro insecticidal activity of the Annona aff. spraguei seeds (annonaceae) on two biological model of diptera order: *Drosophila melanogaster* and *Aedes aegypti*. Afinidad 58(491), 44-48.
- Grzybowski, A., M. Tiboni, M.A.N. Silva, R.F. Chitolina, M. Passos, and J.D. Fontana. 2012. The combined action of phytolarvicides for the control of dengue fever vector, *Aedes aegypti*. Braz. J. Pharma. 22(3), 549-557. Doi: 10.1590/S0102-695X2012005000026
- Gupta, S. and A.K. Dikshit. 2010. Biopesticides: an acofriendly approach for pest control. J. Biopest. 3(1), 186-188.
- Gupta, A., D. Shah, N. Seth, S. Pandey, and J. Yadav. 2011. Annonaceous acetogenins: the unrevealed area for cytotoxic and pesticidal activities. Sys. Rev. Pharma. 2(2), 104. Doi: 10.4103/0975-8453.86299
- Harper, S.H., C. Potter, and E.M. Gillham. 1947. Annona species as insecticides. Ann. Appl. Biol. 34(1), 104-112. Doi: 10.1111/j.1744-7348.1947.tb06347.x



- ICA, Instituto Colombiano Agropecuario. 2011. Resolución 698, Por medio de la cual se establecen los requisitos para el registro de departamentos técnicos de ensayos de eficacia, productores e importadores de bioinsumos de uso agrícola y se dictan otras disposiciones. DO 47977. Bogota.
- ICA, Instituto Colombiano Agropecuario. 2012. Resolución 534, por medio de la cual se autoriza la importación de sustancias codificadas en fase de desarrollo al territorio nacional y se establecen los requisitos para otorgar el Registro a los Centros de Experimentación y Desarrollo Agronómico de Sustancias Codificadas en Fase de Investigación y/o Desarrollo de Plaguicidas Químicos de Uso Agrícola. DO 48363. Bogota.
- ICA, Instituto Colombiano Agropecuario. 2019. Listado de empresas de bioinsumos registradas: Diciembre 2019. In: https://www.ica.gov.co/areas/agricola/ servicios/fertilizantes-y-bio-insumos-agricolas/listado-de-bioinsumos/2009/empresas-registradas-bioinsumos-julio-8-de-2008.aspx; consulted: December, 2019.
- Isman, M.B. 1997. Neem and other botanical insecticides: barriers to commercialization. Phytoparasitica 25(4), 339-344. Doi: 10.1007/BF02981099
- Isman, M.B. 2006. Botanical insecticides, deterrents, and repellents in modern agriculture and an increasingly regulated world. Annu. Rev. Entomol, 51, 45-66. Doi: 10.1146/annurev.ento.51.110104.151146
- Isman, M.B. and M.L. Grieneisen. 2014. Botanical insecticide research: many publications, limited useful data. Trends. Plant. Sci. 19(3), 140-145. Doi: 10.1016/j. tplants.2013.11.005
- Kedari, T.S. and A. Khan. 2014. Guyabano (Annona Muricata): a review of its traditional uses phytochemistry and pharmacology. Am. J. Res. Commun. 2(10), 247-268.
- Leatemia, J.A. and M.B. Isman. 2004a. Insecticidal activity of crude seed extracts of Annona spp. Lansium domesticum and Sandoricum koetjape against lepidopteran larvae. Phytoparasitica 32(1), 30-37. Doi: 10.1007/ BF02980856
- Leatemia, J.A. and M.B. Isman. 2004b. Toxicity and antifeedant activity of crude seed extracts of Annona squamosa (Annonaceae) against lepidopteran pests and natural enemies. Int. J. Trop. Insect Sc. 24(02), 150-158. Doi: 10.1079/IJT200416
- Ma, C., Y. Chen, J. Chen, X. Li, and Y. Chen. 2017. A Review on Annona squamosa L.: phytochemicals and biological activities. Am. J. Chin. Med. 45(05), 933-964. Doi: 10.1142/S0192415X17500501
- Mann, S.R. and E.P. Kaufman. 2012. Natural product pesticides: their development, delivery and use against insect vectors. Mini. Rev. Org. Chem. 9(2), 185-202. Doi: 10.2174/157019312800604733

- Markets and Markets. 2016. Insecticides Market by Type (Pyrethroids, Organophosphorus, Carbamates, Organochlorine, Botanicals), Crop type, Mode of Application, Formulation (WP, EC, SC, EW, ME, GR), and Region – Global Forescast to 2022. In: https://www. marketsandmarkets.com/Market-Reports/insecticide-market-142427569.html.; consulted: january 2019.
- Markets and Markets. 2017. Biopesticides Market by Type (Bioinsecticides, Biofungicides, and Bionematicides), Source (Microbials, Plant Extracts, and Beneficial Insects), Mode of Application, Formulation, Crop Application, and Region – Global Forescast to 2023. In: https://www.marketsandmarkets.com/ Market-Reports/biopesticides-267.html&gclid=EAIaI-QobChMIorySt8by5wIVA6SzCh2c7gtkEAAYASAAEgKnE_D_BwE; consulted: january 2019.
- Miresmailli, S. and M.B. Isman. 2014. Botanical insecticides inspired by plant-herbivore chemical interactions. Trends. Plant. Sci. 19(1), 29-35. Doi: 10.1016/j. tplants.2013.10.002
- Moghadamtousi, S.Z., M. Fadaeinasab, S. Nikzad, G. Mohan, H.M. Ali, and H. Kadir. 2015. *Annona muricata* (Annonaceae): a review of its traditional uses, isolated acetogenins and biological activities. Int. J. Mol. Sci. 16(7), 15625-15658. Doi: 10.3390/ijms160715625
- Muñoz, E., C. Lamilla, J.C. Marin, J. Alarcon, and C.L. Cespedes. 2013. Antifeedant, insect growth regulatory and insecticidal effects of *Calceolaria talcana* (Calceolariaceae) on *Drosophila melanogaster* and *Spodoptera frugiperda*. Ind. Crops. Prod. 42, 137-144. Doi: 10.1016/j.indcrop.2012.05.014
- Murillo, J. 2001. Las Annonaceae de Colombia. Biota. Colomb. 2(1), 49-58.
- Murillo, W. and D. Salazar. 2011. Tendencias verdes en la agricultura para el manejo y control de plagas. Tumbaga 6, 63-92.
- Nerio, L.S., J. Olivero-Verbel, and E. Stashenko. 2010. Repellent activity of essential oils: a review. Bioresour. Technol. 101(1), 372-378. Doi: 10.1016/j. biortech.2009.07.048
- Odalo, J.O., M.O. Omolo, H. Malebo, J. Angira, P.M. Njeru, I.O. Ndiege, and A. Hassanali. 2005. Repellency of essential oils of some plants from the Kenyan coast against *Anopheles gambiae*. Acta. Trop. 95(3), 210-218. Doi: 10.1016/j.actatropica.2005.06.007
- Ondarza, M.A. 2017. Biopesticidas: tipos y aplicaciones en el control de plagas agricolas. Agroproductividad 10(3), 31-36.
- Pavela, R. 2014a. Insecticidal properties of *Pimpinella ani-sum* essential oils against the *Culex quinquefascia-tus* and the non-target organism *Daphnia magna*. J. Asia. Pac. Entomol. 17(3), 287-293. Doi: 10.1016/j. aspen.2014.02.001
- Pavela, R. 2014b. Acute, synergistic and antagonistic effects of some aromatic compounds on the *Spodoptera*



littoralis Boisd. (Lep., Noctuidae) larvae. Ind. Crops. Prod. 60, 247-258. Doi: 10.1016/j.indcrop.2014.06.030

- Pavela, R. 2016. History, presence and perspective of using plant extracts as commercial botanical insecticides and farm products for protection against insects-a review. Plant Protect. Sci. 52(4), 229-241. Doi: 10.17221/31/2016-PPS
- Peterson, C. and J. Coats. 2001. Insect repellents past, present and future. Pestic. Outlook. 12(4), 154-158. Doi: 10.1039/b106296b
- Ratnadass, A., P. Fernandes, J. Avelino, and R. Habib. 2012. Plant species diversity for sustainable management of crop pests and diseases in agroecosystems: a review. Agron. Sustain. Dev. 32, 273-303. Doi: 10.1007/ s13593-011-0022-4
- ReportsnReports. 2015. Biopesticides market growing at 17% CAGR to 2019: crop and product type, active ingredient and geographical segment analysis in new bio-pesticides research reports. In: https://www.prnewswire.com/news-releases/ biopesticides-market-growing-at-17-cagr-to-2019crop-and-product-type-active-ingredient-and-geographical-segment-analysis-in-new-bio-pesticides-research-reports-506297701.html; consulted: april, 2019.
- Ribeiro, L.P., Y. Akhtar, J.D. Vendramim, and M.B. Isman. 2014. Comparative bioactivity of selected seed extracts from Brazilian Annona species and an acetogenin-based commercial bioinsecticide against *Trichoplusia ni* and *Myzus persicae*. Crop. Prot. 62, 100-106. Doi: 10.1016/j.cropro.2014.04.013
- Ríos, N., E.E. Stashenko, and J.E. Duque. 2017. Evaluation of the insecticidal activity of essential oils and their mixtures against *Aedes aegypti* (Diptera: Culicidae). Rev. Bras. Entomol. 61(4), 307-311. Doi: 10.1016/j. rbe.2017.08.005
- Rojas, L.C. and Y.H. Uribe. 2009. Análisis Fitoquímica preliminar de hojas, tallos y semillas de Cupatá

(*Strychnos schultesiana* Kruhoff). Rev. Colomb. Forestal. 12, 161-170. Doi: 10.14483/udistrital.jour.colomb. for.2009.1.a11

- Roopan, S.M., A. Bharathi, R. Kumar, V.G. Khanna, and A. Prabhakarn. 2012. Acaricidal, insecticidal, and larvicidal efficacy of aqueous extract of *Annona squamosa* L peel as biomaterial for the reduction of palladium salts into nanoparticles. Colloids Surfaces. B. 92, 209-212. Doi: 10.1016/j.colsurfb.2011.11.044
- Sánchez, M., D. López, G. Fischer, J.F. Acuña, and A.E. Darghan. 2019. Residuos de plaguicidas en frutos de fresa cultivados en sistemas de manejo integrado de plagas y convencionales en Cundinamarca (Colombia). Rev. Colomb. Cienc. Hortíc. 13(1), 35-45. Doi: 10.17584/ rcch.2019v13i1.8409
- Sarwar, M. 2015. Biopesticides: an effective and environmentally friendly insect-pests inhibitor line of action. Int. J. Eng. Adv. Res. Technol. 1(2), 10-15.
- Tello, M.J.C., L.D. Palmero, R.A. García, and G.M. De Cara. 2010. Biopesticidas obtenidos de las plantas, un resultado más de la coevolución: actualidad y utilidad. pp. 81-105 In: Organismos para el control de patógenos en los cultivos protegidos. Ed. Fundación Cajamar Almería, Spain.
- Universidade Federal do Paraná. 2015. Composições fitopraguicidas sinérgicas a partir da combinação de extratos de annonaceae e piperaceae e processos de utilização contra aedes aegypti e outras pragas. Patent BRPI1105786. Brazil.
- Walia, S., D. Kumar, and O. Koual. 2012. Botanical biopesticides in pest management: Potencial and constraints. pp. 146-182. In: Koul, O., G.S. Dhaliwal, S. Khokhar, and S. Ram (eds.). Biopesticides in environment and food security: issues and strategies. Scientific Publishers, Jodhpur, India.
- Yong, C., L. Xiang, C. Jianwei, and Q. Yan. 2015. Application of annosquacin B in preparation of pesticide preparations. Patent CN104663661. China.