



Alternative small-scale rabbit hutch and its environmental monitoring using internet of things (IoT) based sensors

Conejera alternativa a pequeña escala y su monitoreo ambiental utilizando sensores basados en Internet de las cosas (IoT)

Ayoola Olawole Jongbo¹ 🖾 💿.

¹The Federal University of Technology, School of Engineering and Engineering Technology, Department of Agricultural and Environmental Engineering, PMB 704, Akure, Ondo State, Nigeria. *Correspondence: <u>aojongbo@futa.edu.ng</u>

Recepción: 18 diciembre 2022 | Aprobación: 18 Junio 2023 | Publicación: 1 agosto 2023

ABSTRACT

Rabbits are easily affected by heat stress which could be linked to inappropriate housing systems. Most rabbit growers hardly have a standard housing system for their rabbits. They used any design they considered to house the rabbits because they do not have access to appropriate housing designs for the rabbits. An appropriate housing system should adequately consider animal welfare; space requirements per rabbit and the height of the cage. Therefore, the objective of this study was to develop a rabbit hutch suitable for humid tropical climates and to evaluate the thermal conditions, heat stress index and the total heat production of rabbits subjected to hot weather conditions. A hutch was developed and tested. The thermal conditions of the hutch was 23.79 % lower than that of the outdoor and the indoor relative humidity of 74.07 % higher than that of the outdoor. It was also discovered that with a unit increase in heat stress index, there could be an increase of 1.342 kW in the total heat production of rabbits. With the rabbit hutch in this study, there is a possibility for rabbits not to be subjected to heat stress during hot weather conditions since the indoor air temperature was significantly minimised. The hutch was developed at a total cost of two hundred and twenty-eight US dollars (\$228.00).

Keywords: Air temperature; Air relative humidity; Total heat production; Humid tropical climate; Rabbit housing design; DHT sensors; Heat stress index.

RESUMEN

Los conejos se ven afectados fácilmente por el estrés por calor que podría estar relacionado con sistemas de alojamiento inadecuados. La mayoría de los criadores de conejos apenas tienen un sistema de alojamiento estándar para sus conejos. Usaron cualquier diseño que consideraron para alojar a los conejos porque no tienen acceso a diseños de alojamiento apropiados para los conejos. Un sistema de alojamiento apropiado debe considerar adecuadamente el bienestar animal; requisitos de espacio por conejo y la altura de la jaula. Por lo tanto, el objetivo de este estudio fue desarrollar una conejera adecuada para climas tropicales húmedos y evaluar las condiciones térmicas, el índice de estrés por calor y la producción total de calor de conejos sometidos a condiciones climáticas cálidas. La cabaña fue desarrollada y probada. Las condiciones térmicas de la cabina se evaluaron utilizando sensores basados en internet de las cosas (IoT). El resultado mostró que

Como citar (Vancouver).

Olawole JA. Alternative small-scale rabbit hutch and its environmental monitoring using internet of things (IoT) based sensors. Rev Colombiana Cienc Anim. Recia. 2023; 15(2):e971. https://doi.org/10.24188/recia.v15.n2.2023.971

la temperatura del aire interior de la cabina fue 23,79 % inferior a la exterior y la humedad relativa interior 74,07 % superior a la exterior. También se descubrió que con un aumento de una unidad en el índice de estrés por calor, podría haber un aumento de 1342 kW en la producción total de calor de los conejos. Con la conejera en este estudio, existe la posibilidad de que los conejos no estén sujetos al estrés por calor durante las condiciones de clima cálido. La cabaña se desarrolló a un costo total de doscientos veintiocho dólares estadounidenses (\$228,00).

Palabras clave: Temperatura del aire, Humedad relativa del aire, Producción total de calor, Clima tropical húmedo, Diseño de alojamiento para conejos, Sensores DHT, Índice de estrés por calor.

INTRODUCTION

Globally, the constant increase in human population has greatly caused an increase in the dependence on agricultural products from small-scale farms (1). Over the years, ruminants (cattle, goats and sheep), poultry, and pigs have been the major animal protein sources. However, in recent times, there has been a significant decrease in their production and consumption as a result of a decrease in the available land spaces and the high cost of feed ingredients (1). Therefore, people tend to change to eating fish as an alternative to other sources of protein. However, it has been established that the health benefits of fish consumption could be compromised due to the presence of heavy/ toxic metals such as cadmium, lead and mercury in freshwater fish which could be harmful to the human body (2, 3). Based on the challenges facing the available animal protein sources, there is a need to consider other animals which could serve as a safe source of animal protein.

Rabbits *(Oryctolagus cuniculus)* are sociable animals, that could easily be housed, less expensive to maintain, and can reproduce about six (6) times in a year (4). Rabbit meat is known to be cholesterol-free, contains high-quality protein and minerals compared to chicken and beef (5). Rabbits were initially found and daily consumed by the European and Central North African countries (5,6) but have over the year spread across the globe. Despite the recent growth in rabbit production globally, rabbits tend to be easily affected by heat stress most especially in the tropics (7). High indoor temperatures, above 30 °C, could result in breeders' infertility, lower feed intake, stunted growth and higher kit mortality (7).

Designing an appropriate housing system for rabbits could prevent them from the adverse effect of heat stress during the warmer periods of the year particularly in the humid tropical climate. However, rabbit farmers have no blueprint to follow in designing appropriate housing for their rabbits. They are fond of using any design they think could accommodate their rabbits without considering if such a design would meet the environmental needs of the rabbits. Oseni & Lukefahr (7) illustrated different designs of rabbit housing mostly used in Southwestern Nigeria. To address the issue of the design of housing for rabbits, comfort, prevention of predators, mitigation of heat stress and adequate ventilation are key factors that need to be adequately considered. Therefore, a suitable rabbit hutch, that would prevent the rabbit from heat stress during hot weather periods in the humid tropical climate, needs to be designed, developed and evaluated based on the climatic conditions within and outside the hutch. This necessitated the research work reported in this study.

The main objectives of this study were to; (i) design and develop an alternative rabbit hutch that would only occupy limited land space, (ii) evaluate the indoor and outdoor climatic conditions of the hutch using internet of things (IoT) based sensors, and (iii) determine the relationship between the total heat production and the heat stress index of rabbits.

MATERIALS AND METHOD

Description of the rabbit hutch. A rabbit hutch, with 16 cell units shown in Figure 1, was designed using SolidWorks 2021, a computer-aided design (CAD) software. Based on the dimensions of the rabbit hutch, shown in Figure 1, the hutch only occupied a land area of 2.40 m². The frame of the hutch was 1.92 m long, 1.25 m wide and 1.55 m tall. The frame (Figure 1a) was made of Bilinga wood (*Nauclea diderrichii*), locally known as Opepe in Nigeria. The mechanical properties of the wood have been reported by Adejuwon et al (8). The woods, of various dimensions (0.05 by 0.05 m and 0.10 by 0.10 m), were nailed together to form the frame.

The cages, with dimensions of 1.20 m by 0.90 m by 0.45 m, shown in Figure 1b, were made of 0.025 m by 0.025 m square hole wire net. The cages comprised four (4) cell units with each cell having dimensions of 0.60 m long, 0.45 m width and 0.45 m high. In total, the frame could contain four cages, resulting in a total of 16 cell units. This indicated that the hutch could accommodate 16 matured bucks and does at a time while many newly weaned kits could be kept in the cells. The cages were designed with an external grass holding chamber that could easily be accessed by the rabbits in the cells.

This design was considered necessary to improve rabbits' welfare and also to reduce the stress of the rabbit growers in opening and closing of the cages door every time the animals are to be fed. To prevent the rabbit from injuries, the floors of the cell units were covered with 0.01 m by 0.01 m square wire nets.

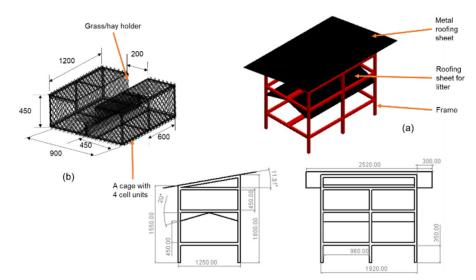


Figure 1. Rabbit hutch with (a) Frame and (b) cage having 4 cell units. All measurements are in mm.

The feeding and drinking troughs were made of concrete and positioned inside each of the cell units. Figure 2 shows the picture of a complete rabbit hutch. From the figure, it could be observed that Figure 2c has its sides covered with tarpaulin. This was considered necessary to prevent direct exposure of rabbits to electromagnetic radiation from sunlight which could adversely affect their eyes (9).



Figure 2. Pictorial views of a complete rabbit hutch showing (a) the frame, (b) the frame with the cages, (c) a hutch covered at the upper part with tarpaulin and (d) a complete cage ready for installation.

Rabbit hutch design. The sliding angle of the roofing sheet was estimated as 11.31° while the angle of repose of the roof for removing rabbit faecal pellets (droppings) was determined in the Agricultural and Environmental Engineering Laboratory, Federal University of Technology, Akure, Nigeria using a sliding box (Figure 3). The repose angle of the droppings ranged between 10° and 30°. However, for this study, an average of 20° was selected as an estimated angle of repose for the iron sheet for the rabbit droppings. According to Verga et al (10), the required floor space per rabbit,

of weight ranging from 4.0 to 5.0 kg, is 0.24 to 0.30 m² with a height of 0.40 to 0.6 m above the cage floor. In this study, an average floor space per rabbit of 0.30 m² and a height of 0.45 m were used for rabbits with average weights of 1.5 to 3.0 kg to provide enough room for the rabbits. The total cost of developing the rabbit hutch was about two hundred and twenty-eight US dollars (\$228.00).




Figure 3. The determination of the angle of repose of the rabbit droppings using a sliding box

Study location. The designed rabbit hutch was developed on a small-scale farm (Layolade Farms) located at Ipinsa, Akure South Local Government Area, Ondo State. The study area is located within the tropical rain forest (11) with latitude and longitude of 7.3210° N and 5.1445° E respectively. The study location is about 12.0 kilometres from Akure, the State Capital of Ondo State Nigeria, and about 44.0 km from the nearest airport (Akure Airport, Ondo State, Nigeria). The farm specialized in rearing different native animals such as poultry birds (layers and ducks), goats and rabbits. The farm has a total land area of 648 m² on which a residential house was built and the remaining space used for rearing animals.

Instrumentation. In this study, IoT-based sensors were used (Figure 4). The sensor comprised two (2) DHT11 sensors which were used to measure temperature and relative humidity within and outside the rabbit hutch. The sensors operate on 5.0 V and have a temperature range of 0 °C to 50 °C, relative humidity range of 20 % to 90 % and accuracies of ±1.0 °C and ±1.0 % for temperature and relative humidity respectively. The data from the sensors were processed, monitored and stored on the internet through a Wi-Fi module called ESP8266. The module is a pre-programmed system on a chip (SOC) Wi-Fi microchip, suitable for IoT applications. The module could also give microcontrollers access to the Wi-Fi network and be capable of hosting different applications (12). The details of the sensors and the technical specifications could be in the work reported by Jongbo and Adelaja (13)transporting poultry birds over a long distance, and under unfavourable conditions, could cause a shift in their behaviours, and biochemical reactions, resulting in an increase in birds' traumatic injuries, weight loss, and poor meat quality. Therefore, a motorbike powered trailer was developed, having an average loading capacity of 50 to 54 broiler chickens, with a live body weight of 1.5 kg, for small-scale farmers. The climatic conditions (temperature and relative humidity



Figure 4. IoT-based sensors showing (a) a 4G LTE router and (b) a Sensor with an LCD.

The data from the sensors was graphically monitored on the phone through a ThingsView platform. The platform is an application, downloaded on the phone from Google Play Store. The platform is directly connected to the ThingSpeak

cloud server where the data from the sensors could be stored over Wi-Fi. The ThingSpeak has several libraries which support data analysis and is also an open-source application. This shows that the whole system could sense the climatic condition, immediately display the data and at the same time log the data. The data was logged online, and stored in a Google spreadsheet or CSV file format.

Data acquisition and analysis. During the study, eight adult rabbits of weights ranging from 1.3 to 1.8 kg were placed in the upper cage of the rabbit hutch (Figure 5) and fed interchangeably with grasses and commercial rabbit grower feeds *ad libitum.* The animals were also supplied with clean water regularly. The climatic conditions within and outside the hutch were monitored and measured. One of the DHT 11 sensors was placed outside the rabbit hutch and the second DHT 11 was placed within the hutch to monitor the temperature and relative humidity. The outdoor sensor was placed 0.20 m above the roof of the hutch while the indoor sensor was placed inside the grass holder to prevent the rabbits from damaging the sensor. The sensors were programmed with Arduino IDE to acquire data at an interval of one (1) minute for three and a half (3.5) hours from 12:00 noon to 3:30 pm. The period of the study was considered appropriate because the weather in the humid tropical climate starts to get warm, according to Jongbo (14), from midday (12:00 noon) and the warm condition was considered to negatively affect the microclimate of the rabbits. The data from the two sensors were monitored on the phone using the ThingsView application and later downloaded from the ThingSpeak cloud on a laptop (HP ProBook 4540s) for further processing.



Figure 5. Rabbits in the hutch.

The acquired data was processed on Microsoft Excel Professional Plus 2019 and analysed using JMP® Pro 13.0.0 (SAS Institute Inc. USA). A t-test analysis was conducted to determine the significance level between the mean indoor and outdoor climatic conditions of the rabbit hutch. To determine the thermal comfort of rabbits inside the hutch, the equation of heat stress index (Equation 1), and total heat production (Equation 2), as reported by previous authors (15,16) were adopted.

$$HSI = T_a - \left[\left(0.31 - 0.31 \times \frac{R_h}{100} \right) (T_a - 14.4) \right]$$

where is the heat stress index, is the air temperature (°C) inside the rabbit hutch, is the relative humidity (%) inside the rabbit hutch.

$$HP_T = 1000 \times [1 + 4 \times 10^{-5} (T_a - 10)^4]$$

where is the total heat production (W) of rabbits within the hutch.

RESULTS AND DISCUSSION

Environmental parameters. The air temperature and the relative humidity within and outside the rabbit hutch were evaluated. The results, as shown in Figure 6, the outdoor air temperature varied from 31.8 to 44.5 °C while that of indoor air temperature varied from 28.5 to 30.4 °C during the study period. From the results, the mean outdoor air temperature was 38.30 ± 3.20 °C and the mean indoor air temperature was 29.20 ± 0.33 °C. The data were subjected to a t-test and the

result indicated that there was a significant difference (p<0.0001) between the mean air temperatures of the outdoor and the indoor.

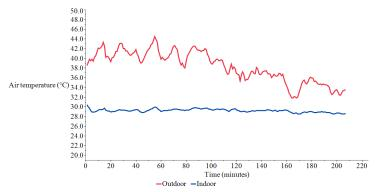


Figure 6. Air temperature within and outside the rabbit hutch

In a study carried out by Asemota & Orheruata (17), there was an indication that the rabbits used in the study were mostly exposed to air temperature varying from 31.2 to 35.0 °C which could be detrimental to their welfare and production due to the severeness of the heat stress to which the rabbits were subjected. However, the rabbit hutch developed in this study has shown that the air temperature within the hutch could be minimized even when the outdoor condition is extremely warm. This study has shown that rabbits would still be able to regulate their body temperature and also be prevented from heat prostration. According to Karoly et al (18), rabbits could be subjected to heat prostration when air temperature within the hutch exceeds 35.0°C.

It is detrimental to subject rabbits to high temperatures. It would result in reduced calcium, protein and albumin levels in rabbits (19), reduced conception rate, increased kindling interval and a higher rate of mating failure (16,17, 9), reduced growth, low resistance to diseases and poor breeding performance (18). Subjecting rabbits to high temperature and high relative humidity could be stressful and detrimental to their health, production and welfare.

The relative humidity, to which rabbits are subjected in a hot climatic condition, could significantly affect their thermal comfort (20). The relative humidity, within and outside the hutch was evaluated and the results, as shown in Figure 7, showed that the outside humidity varied from 33.0 to 69.0% while that of inside varied from 73.0 to 82.0%. The mean indoor relative humidity and outdoor relative humidity were $44.99 \pm 9.17\%$ and $78.31 \pm 1.74\%$ respectively. The result of the statistical analysis indicated that there was a significant difference (p<0.0001) between the mean relative humidity of the outdoor and that of the indoor.

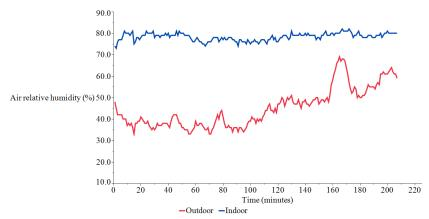


Figure 7. Air relative humidity within and outside the rabbit hutch

It could be observed that the indoor relative humidity was higher than that of the outdoor relative humidity. This indicates that the hutch in this study could hold a lesser amount of most air than the outdoor, leading to higher relative humidity when there was an increase in the outdoor air temperature. According to Nguyen et al (21), the outdoor relative

humidity of the rabbit hutch may not be a good indicator of indoor relative humidity. According to Karoly et al (18), the indoor relative humidity of rabbit hutch, under stable conditions should be between 50.0 to 70.0 %. However, in the humid tropical climate, the relative humidity could reach 85.0% (22). Therefore, obtaining a maximum of 82.0% relative humidity in this study, showed that the hutch could provide adequate humidity for the rabbits during hot periods with an average air temperature not exceeding 30.0°C.

Figure 8 shows the interaction between indoor air temperature and indoor relative humidity. From the figure, the indoor temperature when indoor relative humidity was 82.0%, was 28.7°C. As shown in the figure, it could be observed that as the indoor relative humidity increased, there was a reduction in the indoor air temperature. A similar result had been reported by some researchers (14,23) who indicated that as temperature increased, there was a decrease in relative humidity. Therefore, it is not appropriate to subject rabbits to high indoor relative humidity and high indoor air temperature as it could negatively affect their production (24).

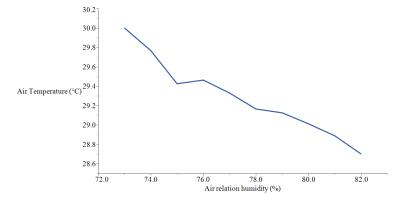


Figure 8. Interaction between the indoor air temperature and the indoor relative humidity.

Relationship between the total heat production and the heat stress index. The relationship between the total heat production and the heat stress index of the rabbits is shown in Figure 9. As indicated in the figure, it could be observed that as the heat stress in the rabbit hutch increased, there was an increase in the total heat production of the rabbit. The increase in heat production of rabbits could result in them showing signs of severe heat distress (10). From Figure 9, it could be observed that the heat stress index varied from 27.8 and 29.11 while the total heat production ranged from 5.69 to 7.93 kW.

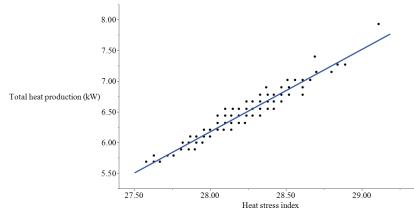


Figure 9. Relationship between the total heat production and the heat stress index

The thermal comfort of rabbits could be determined by the level of heat stress in the hutch (16, 25). It has been reported that at heat stress index (THI) < 27.8, rabbits are considered to be comfortable (that is, no heat stress). Between 27.8 and 28.9 heat stress index, rabbits could be considered to be moderately heat-stressed. As the heat stress index increased from 28.9 to 30.0, rabbits are considered to be subjected to severe heat stress. At above 30.0 heat stress index, rabbits are already subjected to very severe heat stress. In this study, the rabbits might not be subjected to heat stress as the heat

stress index was mostly <28.0 though the outdoor air temperature was high. The relationship between the total heat production and the heat stress index of rabbits was further examined by developing a regression equation (Equation 3), which explained the percentage contribution of heat stress index to the total heat production of rabbits. From the equation, it could be deduced that a unit increase in the heat stress index of the rabbit would result in an increase of 1.342 kW in the total heat produced by the rabbit.

HP_T=1.342(HSI)-31.41

where is the heat stress index. From Figure 9, it is clear that the regression equation accurately expressed the relationship between the total heat production and heat stress index. This was supported by the coefficient of determination (R^2 =0.938) which indicated that the regression equation explained 93.8% of the variability of the total heat production in relationship with the heat stress index. The accuracy of the regression equation was further measured using the root mean squared error which indicated 0.09.

In conclusion, a rabbit hutch was designed and developed to provide the appropriate environment for rabbits in the humid tropical climate. The thermal conditions within and outside of the hutch were evaluated. In addition, the heat stress index and the total heat production of the rabbits were evaluated using established equations in the literature. It was discovered that the indoor air temperature of the hutch was 23.79% lower than the outdoor air temperature while the indoor relative humidity was 74.07% higher than that of the outdoor relative humidity. Based on the regression equation, which showed the relationship between the total heat production and the heat stress index of the rabbits, it was found out that a unit increase in the heat stress index of the rabbits kept in the hutch reported in this study could result in 1.342 kW increase in the total heat production of rabbits. In addition, this type of housing system could be considered to provide the thermal comfort required by the rabbits during hot weather conditions. Further study on the behavioural response of rabbits to the climatic conditions, inside the rabbit hutch, needs to be carried out to ascertain the suitability of the hutch for the humid tropical climate.

Acknowledgement

No financial support was provided for this research work. However, the following would like to be appreciated for their support during the period of the study. They are Miss Kafayat Oyewole, Mr Damilola Aturamu, and all the workers at the Layolade Farm.

REFERENCES

- 1. Serem JK, Wanyoike MM, Gachuiri CK, Mailu SK, Gathumbi PK, Mwanz RN, et al. Characterization of rabbit production systems in Kenya. J Agric Sci Appl. 2013; 2(3):155–159. <u>http://dx.doi.org/10.14511/jasa.2013.020304</u>
- 2. Bosch AC, O'Neill B, Sigge GO, Kerwath SE, Hoffman LC. Heavy metals in marine fish meat and consumer health: A review. J Sci Food Agric. 2016; 96(1):32–48. http://dx.doi.org/10.1002/jsfa.7360
- 3. Castro-González MI, Méndez-Armenta M. Heavy metals: implications associated to fish consumption. Environ Toxicol Pharmacol. 2008; 26(3):263–271. <u>http://dx.doi.org/10.1016/j.etap.2008.06.001</u>
- 4. FAO. A manual for the primary animal health care worker. Rome, Italy: Publication Division, Food and Agriculture Organization of the United Nations; 1994.
- 5. Zotte AD, Szendro Z. The role of rabbit meat as functional food. Meat Sci. 2011; 88(3):319–331. <u>http://dx.doi.org/10.1016/j.meatsci.2011.02.017</u>
- 6. Smith AT. Rabbit. In: Encyclopaedia Britannica [Internet]. Encyclopaedia Britannica, Inc.; 2021. <u>https://www.britannica.com/animal/rabbit</u>
- 7. Oseni SO, Lukefahr SD. Rabbit production in low-input systems in Africa: situation, knowledge and perspectives a review. World Rabbit Sci. 2014; 22(2):147–160. <u>http://dx.doi.org/10.4995/wrs.2014.1348</u>

- 8. Adejuwon AR, Olomo R, Falayi FR, Jongbo AO. Development and evaluation of the climatic conditions inside a sustainable backyard poultry building. Brazilian J Biosyst Eng. 2020; 14(3):309–320. <u>http://seer.tupa.unesp.br/index.php/BIOENG/article/view/921</u>
- 9. Söderberg PG, Talebizadeh N, Yu Z, Galichanin K. Does infrared or ultraviolet light damage the lens? Eye. 2016; 30(2):241–246. http://dx.doi.org/10.4995/wrs.2014.1348
- 10. Verga M, Luzi F, Petracci M, Cavani C. Welfare aspects in rabbit rearing and transport. Ital J Anim Sci. 2009; 8(Suppl 1):191–204. http://dx.doi.org/10.4081/ijas.2009.s1.191
- 11. Eludoyin AO, Nevo AO, Abuloye PA, Eludoyin OM, Awotoye OO. Climate events and impact on cropping activities of small-scale farmers in a part of Southwest Nigeria. Weather Clim Soc. 2017; 9(2):235–253. <u>http://dx.doi.org/10.1175/WCAS-D-16-0032.1</u>
- 12. Espressif Systems Inc. Espressif smart connectivity platform: ESP8266. 2013.
- 13. Jongbo AO, Adelaja TO. Motorbike powered trailer for transporting poultry birds. Turkish J Agric Eng Res. 2022; 3(1):157–169. <u>http://dx.doi.org/10.46592/turkager.1071309</u>
- 14. Jongbo AO. Evaluation of the environmental parameters of battery-caged poultry house in the humid tropical climate. Colomb J Anim Sci. 2020; 12(2):2020.753. <u>http://dx.doi.org/10.24188/recia.v12.n2.2020.753</u>
- 15. Lamidi WA, Osunade JA. Assessment of rabbit does' growth under different building conditions. Br J Appl Sci Technol. 2015; 7(6):619–629. <u>http://dx.doi.org/10.9734/bjast/2015/16047</u>
- 16. Marai IFM, Habeeb AAM, Gad AE. Rabbits' productive, reproductive and physiological performance traits as affected by heat stress: a review. Livest Prod Sci. 2002; 78(2):71–90. <u>http://dx.doi.org/10.1016/S0301-6226(02)00091-X</u>
- 17. Asemota DO, Orheruata AM. Effect of the microclimatic temperature-humidity index (THI) on the productivity performance of rabbit. In: IntechOpen. 2020. <u>http://dx.doi.org/10.5772/intechopen.92622</u>
- 18. Karoly B, Laszlo M, Gabor B, Istvan PZ. A review on environmental management of rabbit production. Agric Manag Stiint Ser I, Manag Agric. 2019; 21(1):5–12.
- 19. Bhatt RS, Sharma SR, Singh U, Kumar D, Bhasin V. Effect of different seasons on the performance of grey giant rabbits under sub-temperate Himalayan conditions. Asian-Aust J Anim Sci. 2002; 15(6):812–820.
- 20. Jing S, Li B, Tan M, Liu H. Impact of relative humidity on thermal comfort in a warm environment. Indoor Built Environ. 2013; 22(4):598–607. http://dx.doi.org/10.1177/1420326X12447614
- 21. Nguyen JL, Schwartz J, Dockery DW. The relationship between indoor and outdoor temperature, apparent temperature, relative humidity, and absolute humidity. Indoor Air. 2014; 24(1):103–112. <u>http://dx.doi.org/10.1111/ina.12052</u>
- 22. Floyd AC, Oikpor R, Ekene B. An assessment of climate change in Benin City, Edo State, Nigeria. FUTY J Environ. 2016; 10(1):87–94.
- 23. Nilius G, Domanski U, Schroeder M, Woehrle H, Graml A, Franke KJ. Mask humidity during CPAP: Influence of ambient temperature, heated humidification and heated tubing. Nat Sci Sleep. 2018; 10:135–42. <u>http://dx.doi.org/10.2147/</u><u>NSS.S158856</u>
- 24. Villarroel M, Barreiro P, Kettlewell P, Farish M, Mitchell M. Time derivatives in air temperature and enthalpy as non-invasive welfare indicators during long distance animal transport. Biosyst Eng. 2011; 110(3):253–260. <u>http://dx.doi.org/10.1016/j.biosystemseng.2011.07.011</u>
- 25. Ogunjimi LAO, Osunade JA, Alabi FS. Effect of ventilation opening levels on thermal comfort status of both animal and husbandman in a naturally ventilated rabbit occupied building. Int Agrophysics. 2007; 21(3):261–267.